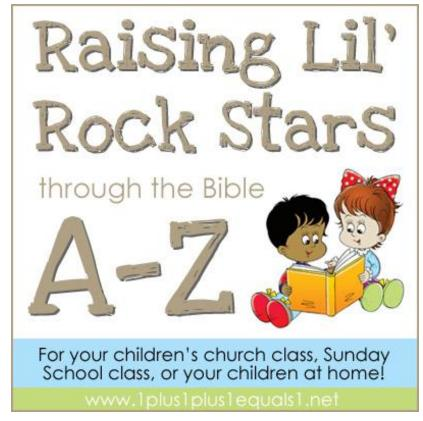
Raising Lil' Rock Stars Home Version

Letter Zz

Thank you for downloading the FREE version!

From 1+1+1=1



All images © Thinkstock.com

Please do not share this file directly.
When sharing, you may direct people to this link:
http://www.1plus1plus1equals1.com/raisinglilrockstars.html

Questions? Email me to ask! www.1plus1plus1equals1.net/contact-me

Why I Offer the Home Version for Free...

When I began creating printables years ago, I felt very convicted to keep a vast majority of those printables FREE in order to help other families who had very tight budgets. When I did begin creating bundles and products to sell, I still held strong to this conviction. I always try to offer the base materials of any units I create for free while also offering a bundled option with extras for those who can afford it and would like to support our family through your purchase.

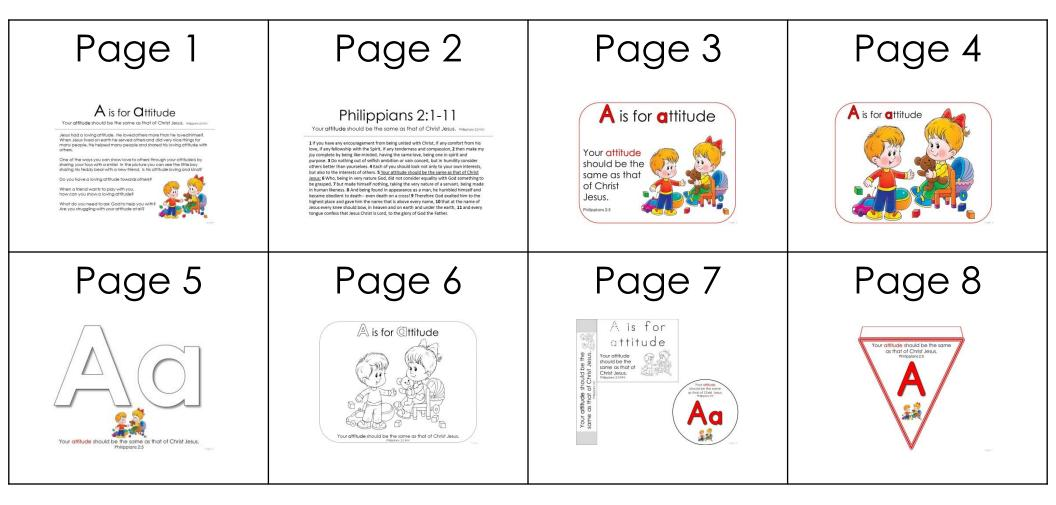
God's word is powerful and teaching it to our young ones in a fun and meaningful way is priceless. It is my prayer that the free version of Raising Lil' Rock Stars blesses families who use it.

God Bless,

Cheat Sheet ~ Home

Print this as a reference to have the page numbers when planning.

© www.1plus1plus1equals1.com



Home Teacher Helps

@ www.1plus1plus1eauals1.com

Page 1 ~ A simple story to illustrate the Bible verse on an early childhood level. Use this to guide your discussion or read exactly word for word.

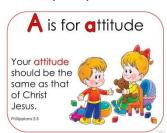
A is for attitude

Your attitude should be the same as that of Christ Jesus.

Page 2 ~ It is important to know the context of the verse you are teaching, on page 2 you will find the verses surrounding the key verse so you can read ahead of time to help you be prepared. This page is for the teacher to use alone, or if you have an advanced child you could use it together. If you are using it with a child, try to use a real Bible to look it up together to get practice finding books and verses!

Philippians 2:1-11

Page 3 ~ Display poster featuring the letter, word, image, and verse, This would be good to display for the duration of the weeks you are doing this lesson, to be switched out with each new letter {lesson}.



Page 4 ~ Use this to show your child{ren} as you are reading from page 1. Think of it as the "picture from the book."



Page 5 ~ Large letter sheet. For an individual child use this as a place to do something creative with the letter. Display this to make an ABC wall in your room, or put in a notebook to flip through.



Page 9 ~ Coloring sheet



Page 10 ~ One bracelet, one tracing card, and one display circle.



Page 11 ~ Display banner to hang up at home.



Lesson Plan Idea

When using these verses with your own child at home here are some ideas, but please adapt to your needs!

Day 1

- Display verse {page 3} somewhere in your homeschool classroom
- Read story {page 1} and show picture either from page 3 or page 4
- Color (page 6)

Day 2

- Read story again (if child wants to) or just discuss verse and meaning
- Make bracelet {page 7}

Day 3

- Read story again (if child wants to) or just discuss verse and meaning
- Do something creative with the blank letter A page {page 5}
 see many ideas here

Day 4

- Read story or just discuss
- Trace letters on page 7, color also if child likes coloring, and put it in your mini book (use a 4x6 photo album, or laminate and add to a metal ring.)

Wrap Up ~ add creative letter page {pg 5}, coloring page {pg 6}, and main poster {pg 3} to a notebook so child can flip back through and have a keepsake. If you have space, take the display circle {pg 7}, or the triangular banner {pg 8} and make an ABC wall to add to each time you complete a new letter!

Z is for Zeal

Never be lacking in **zeal**, but keep your spiritual fervor, serving the Lord.

Romans 12:11

Zeal is a word I bet you haven't heard much. Do you know what it means? To have zeal means to have great energy or enthusiasm. Can you think of something you have enthusiasm or excitement for?

This little girl is zealous about her camera and learning how to take pictures. She saved up all of her money to buy it and spends her free time learning to use it. She has enthusiasm for learning photography.

The Bible tells us to have zeal in serving the Lord. We should have great energy, enthusiasm, and excitement for serving Him. In the verse He also tells us to keep our spiritual fervor. What is fervor? It means to serve God intensely and with passion.

Do you have great excitement for God? Do you serve him Intensely? As you grow up remember these words, and Pray for God to give you zeal and fervor in your walk with Him!

Romans 12:9-21 NIV

Never be lacking in **zeal**, but keep your spiritual fervor, serving the Lord.

Romans 12:11

Love in Action


⁹Love must be sincere. Hate what is evil; cling to what is good. ¹⁰ Be devoted to one another in love. Honor one another above yourselves. ¹¹ Never be lacking in zeal, but keep your spiritual fervor, serving the Lord. ¹² Be joyful in hope, patient in affliction, faithful in prayer. ¹³ Share with the Lord's people who are in need. Practice hospitality.

¹⁴ Bless those who persecute you; bless and do not curse. ¹⁵ Rejoice with those who rejoice; mourn with those who mourn. ¹⁶ Live in harmony with one another. Do not be proud, but be willing to associate with people of low position. ¹² Do not be conceited. ¹⁷ Do not repay anyone evil for evil. Be careful to do what is right in the eyes of everyone. ¹⁸ If it is possible, as far as it depends on you, live at peace with everyone. ¹⁹ Do not take revenge, my dear friends, but leave room for God's wrath, for it is written: "It is mine to avenge; I will repay," ¹⁴ says the Lord. ²⁰ On the contrary: "If your enemy is hungry, feed him;

if he is thirsty, give him something to drink.

In doing this, you will heap burning coals on his head."[e]


²¹ Do not be overcome by evil, but overcome evil with good.



Never be lacking in **zea**l, but keep your spiritual fervor, serving the Lord.


Romans 12:11





Never be lacking in **zeal**, but keep your spiritual fervor, serving the Lord.

Romans 12:11



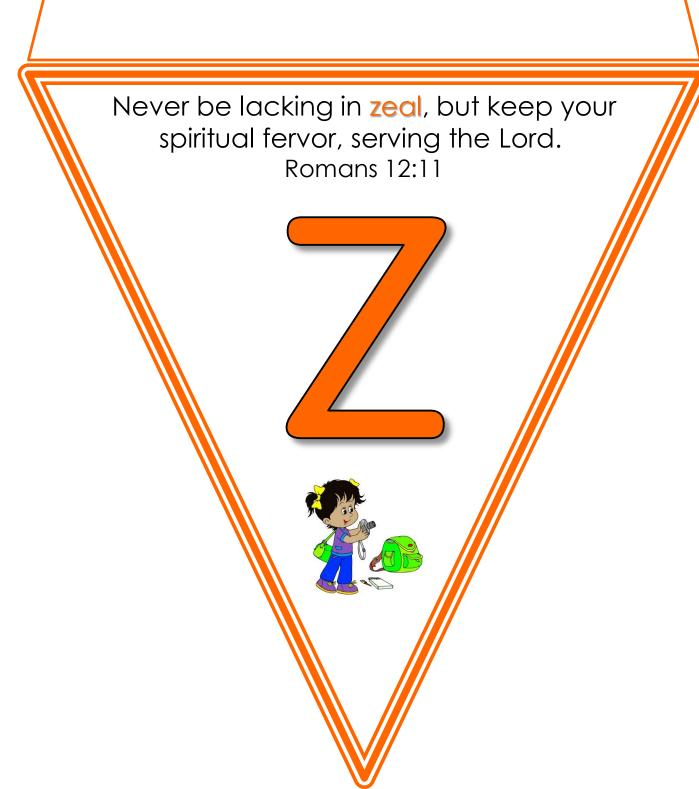


is for zeal

Never be lacking in zeal, but keep your spiritual fervor, serving the Lord.
Romans 12:11

Never be lacking in zeal, but keep your spiritual fervor, serving the Lord.
Romans 12:11

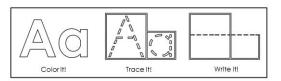




Enjoying the FREE Home Version?

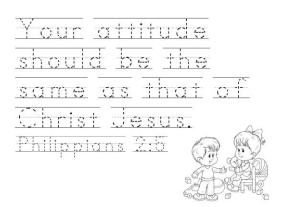
You may consider purchasing the full bundle for additional resources!

Letter Tracing & Writing



Your attitude should be the same as that of Christ Jesus. Philippians 2:5

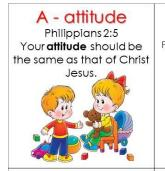
Verse Tracing



Cut and Glue Verses

nat of	
01	Christ
- A	
	Á

Flashcard Set



D - directs Psalm 19:11 God's word warns us of danger and directs us to hidden treasure.



B - believes

John 3:16
For God so loved the world that he gave his one and only Son, that whoever **believes** in him shall not perish but have eternal life.



E - everything Philippians 2:14 Do everything without



C - created

Genesis 1:1 In the beginning God **created** the heavens and the earth.



F - follow John 21:19 Then he said to him, 'Follow me!'



Home Bundle, you are given a private link and password that allows you to go to the main download page at any time. You can easily access the entire base bundle all in one folder and additional resources such as the ones shown on this page. Any new "extras" will also be added to this page and provided to all who have purchased at no additional cost. Plus, your purchase helps our family, thank you!

When you purchase the Raising Lil' Rock Stars

Buy Your Bundle Here!