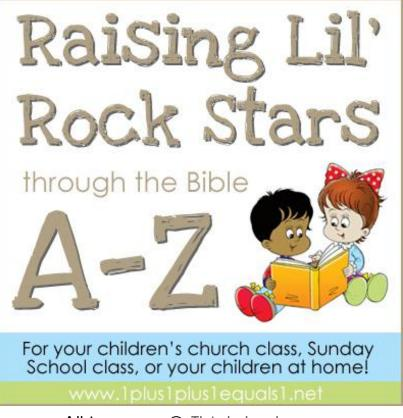
Raising Lil' Rock Stars Home Version

Letter Yy Thank you for downloading the FREE version!



All images © Thinkstock.com

Please do not share this file directly. When sharing, you may direct people to this link: <u>http://www.1plus1plus1equals1.com/raisinglilrockstars.html</u>

Questions? Email me to ask! www.lpluslpluslequalsl.net/contact-me

Why I Offer the Home Version for Free...

When I began creating printables years ago, I felt very convicted to keep a vast majority of those printables FREE in order to help other families who had very tight budgets. When I did begin creating bundles and products to sell, I still held strong to this conviction. I always try to offer the base materials of any units I create for free while also offering a bundled option with extras for those who can afford it and would like to support our family through your purchase.

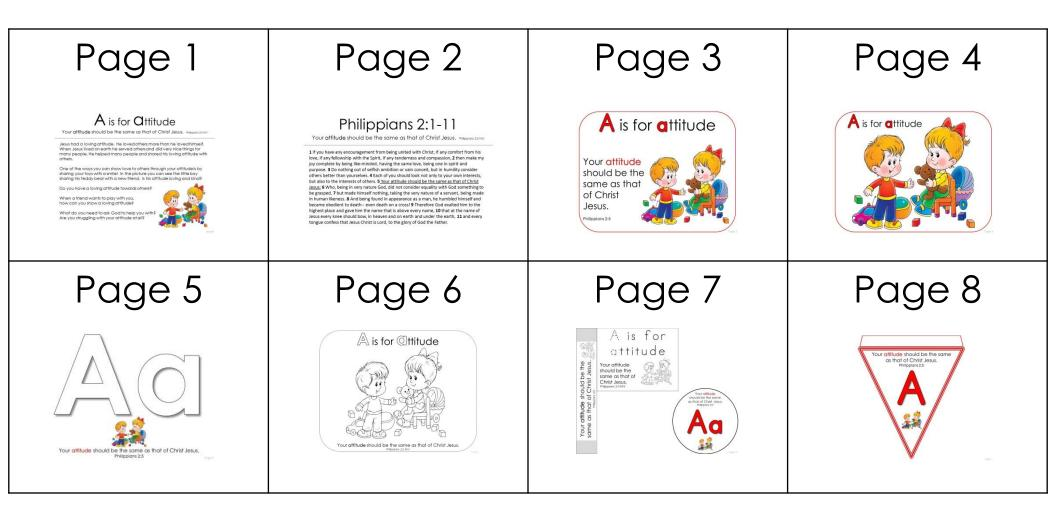
God's word is powerful and teaching it to our young ones in a fun and meaningful way is priceless. It is my prayer that the free version of Raising Lil' Rock Stars blesses families who use it.

> God Bless, Carisa

Cheat Sheet ~ Home

Print this as a reference to have the page numbers when planning.

© www.1plus1plus1equals1.com



Home Teacher Helps

© www.1plus1plus1equals

<text><section-header><section-header><text><text><text><text><text><text></text></text></text></text></text></text></section-header></section-header></text>	Page 2 ~ It is important to know the context of the verse you are teaching, on page 2 you will find the verses surrounding the key verse so you can read ahead of time to help you be prepared. This page is for the teacher to use alone, or if you have an advanced child you could use it together. If you are using it with a child, try to use a real Bible to look it up together to get practice finding books and verses! <u>Philppians 2:1-11</u> Tetrate the teacher to show the teacher to get practice finding books and verses!	Page 3 ~ Display poster featuring the letter, word, image, and verse, This would be good to display for the duration of the weeks you are doing this lesson, to be switched out with each new letter {lesson}. A is for attitude should be the same as that of Christ Jesus. Prevenue 25	Page 4 ~ Use this to show your child{ren} as you are reading from page 1. Think of it as the "picture from the book."
Page 5 ~ Large letter sheet. For an individual child use this as a place to do something creative with the letter. Display this to make an ABC wall in your room, or put in a notebook to flip through.	Page 9 ~ Coloring sheet	Page 10 ~ One bracelet, one tracing card, and one display circle.	Page 11 ~ Display banner to hang up at home.

Lesson Plan Idea

When using these verses with your own child at home here are some ideas, but please adapt to your needs!

Day 1

- Display verse {page 3} somewhere in your homeschool classroom
- Read story {page 1} and show picture either from page 3 or page 4
- Color {page 6}

Day 2

- Read story again {if child wants to} or just discuss verse and meaning
- Make bracelet {page 7}

Day 3

- Read story again {if child wants to} or just discuss verse and meaning
- Do something creative with the blank letter A page {page 5} see many ideas here

Day 4

- Read story or just discuss
- Trace letters on page 7, color also if child likes coloring, and put it in your mini book {use a 4x6 photo album, or laminate and add to a metal ring.}

Wrap Up ~ add creative letter page {pg 5}, coloring page {pg 6}, and main poster {pg 3} to a notebook so child can flip back through and have a keepsake. If you have space, take the display circle {pg 7}, or the triangular banner {pg 8} and make an ABC wall to add to each time you complete a new letter!

Y is for Yes

"Yes, Lord," she replied, "I believe that you are the Messiah, the Son of God, who is to come into the world." John 11:27

Yes! It's a nice word, isn't it? If I said, "would you like a treat?" you'd probably say, "YES!" Jesus wants us to say YES to Him!

Believing in Jesus is the most important decision you will ever make and you will have many chances in your life to say YES to Jesus.

You will also have opportunities to share Jesus with others like the little girl in the picture is. She is inviting her friend to her church to learn about Jesus. She is hoping her friend will say yes!

In the Bible many people said YES to Jesus and spent their lives telling others about Jesus. Who can you tell about Jesus?

Remember to say YES to Jesus!



© www.1plus1plus1equals1.com

John 11: 17-37 NIV

"Yes, Lord," she replied, "I believe that you are the Messiah, the Son of God, who is to come into the world." John 11:27

Jesus Comforts the Sisters of Lazarus

¹⁷ On his arrival, Jesus found that Lazarus had already been in the tomb for four days. ¹⁸ Now Bethany was less than two miles^[b] from Jerusalem, ¹⁹ and many Jews had come to Martha and Mary to comfort them in the loss of their brother. ²⁰ When Martha heard that Jesus was coming, she went out to meet him, but Mary stayed at home.

²¹ "Lord," Martha said to Jesus, "if you had been here, my brother would not have died. ²² But I know that even now God will give you whatever you ask."

²³ Jesus said to her, "Your brother will rise again."

²⁴ Martha answered, "I know he will rise again in the resurrection at the last day."

²⁵ Jesus said to her, "I am the resurrection and the life. The one who believes in me will live, even though they die; ²⁶ and whoever lives by believing in me will never die. Do you believe this?"

²⁷ "Yes, Lord," she replied, "I believe that you are the Messiah, the Son of God, who is to come into the world."
²⁸ After she had said this, she went back and called her sister Mary aside. "The Teacher is here," she said, "and is asking for you." ²⁹ When Mary heard this, she got up quickly and went to him. ³⁰ Now Jesus had not yet entered the village, but was still at the place where Martha had met him. ³¹ When the Jews who had been with Mary in the house, comforting her, noticed how quickly she got up and went out, they followed her, supposing she was going to the tomb to mourn there.

³² When Mary reached the place where Jesus was and saw him, she fell at his feet and said, "Lord, if you had been here, my brother would not have died."

³³ When Jesus saw her weeping, and the Jews who had come along with her also weeping, he was deeply moved in spirit and troubled. ³⁴ "Where have you laid him?" he asked.

"Come and see, Lord," they replied.

³⁵ Jesus wept.


³⁶ Then the Jews said, "See how he loved him!"

³⁷ But some of them said, "Could not he who opened the eyes of the blind man have kept this man from dying?"



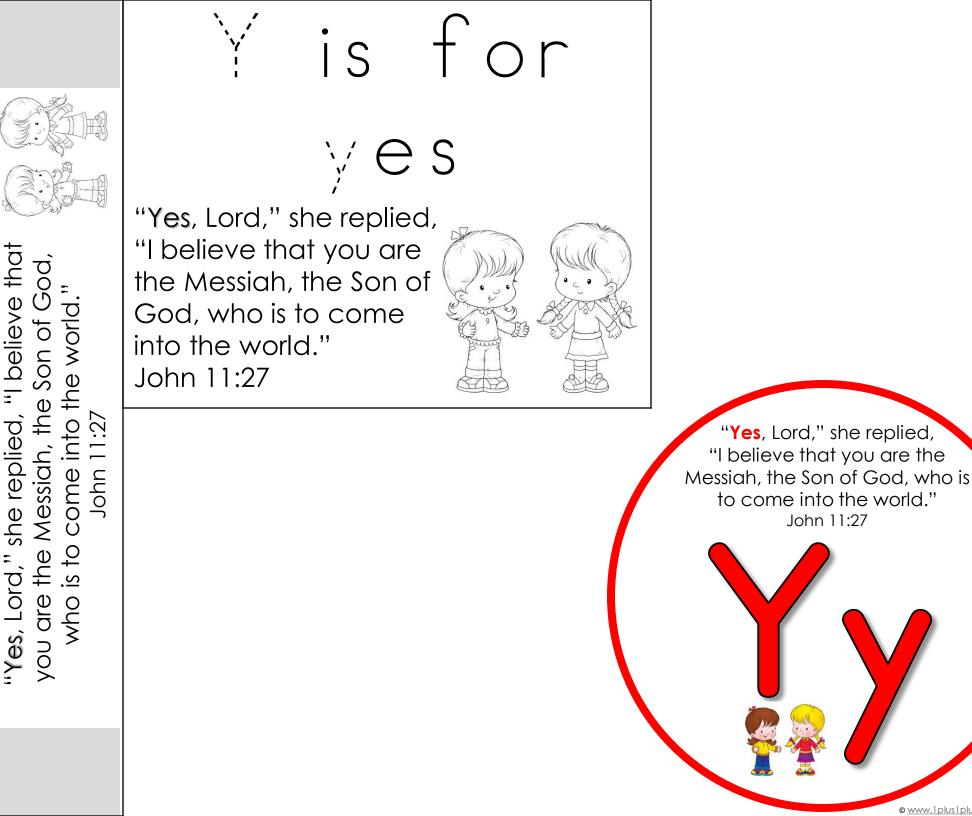
"Yes, Lord," she replied, "I believe that you are the Messiah, the Son of God, who is to come into the world." John 11:27





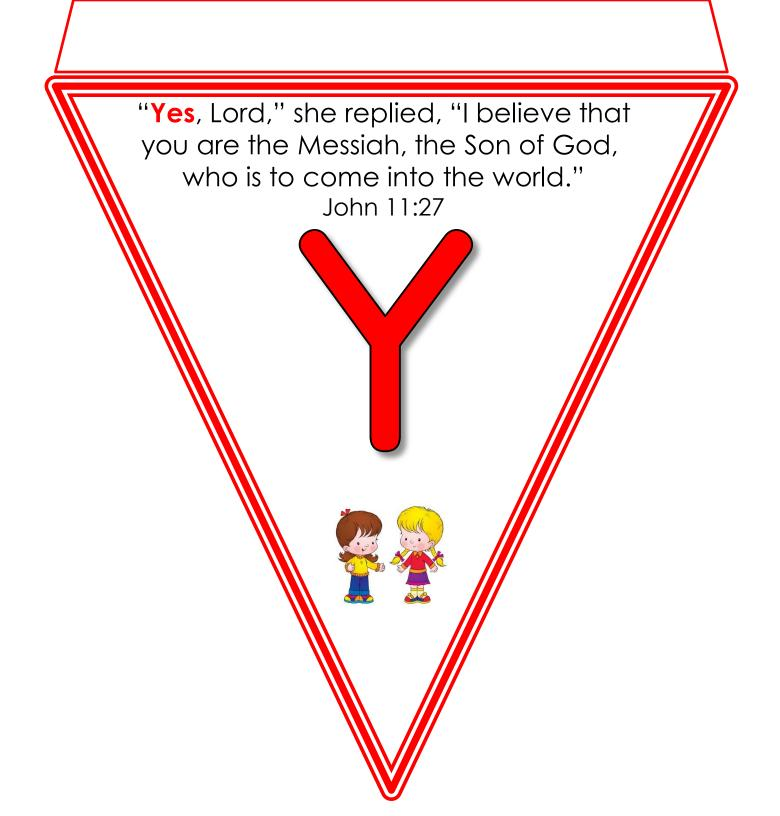


"Yes, Lord," she replied, "I believe that you are the Messiah, the Son of God, who is to come into the world." John 11:27



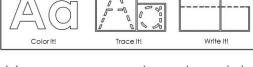
"I believe that

© www.1plus1plus1equals1.com



Enjoying the FREE Home Version? You may consider purchasing the full bundle for additional resources!

Letter Tracing & Writing




Your attitude should be the same as that of Christ Jesus. Philippians 2:5

Verse Tracing Your attitude should be the same as that of Christ Jesus. Philippians 25

Your attitude should be the

Your	attitude	should	be	the
same	as	that	of	Christ
Jesus.	Philippians 2:5	<u> </u>		

Flashcard Set



When you purchase the Raising Lil' Rock Stars Home Bundle, you are given a private link and password that allows you to go to the main download page at any time. You can easily access the entire base bundle all in one folder and additional resources such as the ones shown on this page. Any new "extras" will also be added to this page and provided to all who have purchased at no additional cost. Plus, your purchase helps our family, thank you!

Buy Your Bundle Here!