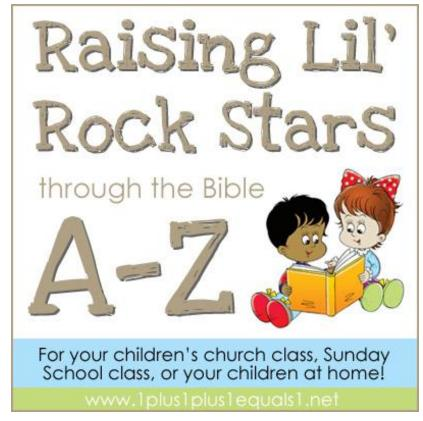
## Raising Lil' Rock Stars Home Version

## Letter Ww

Thank you for downloading the FREE version!

From 1+1+1=1



All images © Thinkstock.com

Please do not share this file directly.
When sharing, you may direct people to this link:
<a href="http://www.1plus1plus1equals1.com/raisinglilrockstars.html">http://www.1plus1plus1equals1.com/raisinglilrockstars.html</a>

Questions? Email me to ask! <a href="www.1plus1plus1equals1.net/contact-me">www.1plus1plus1equals1.net/contact-me</a>

### Why I Offer the Home Version for Free...

When I began creating printables years ago, I felt very convicted to keep a vast majority of those printables FREE in order to help other families who had very tight budgets. When I did begin creating bundles and products to sell, I still held strong to this conviction. I always try to offer the base materials of any units I create for free while also offering a bundled option with extras for those who can afford it and would like to support our family through your purchase.

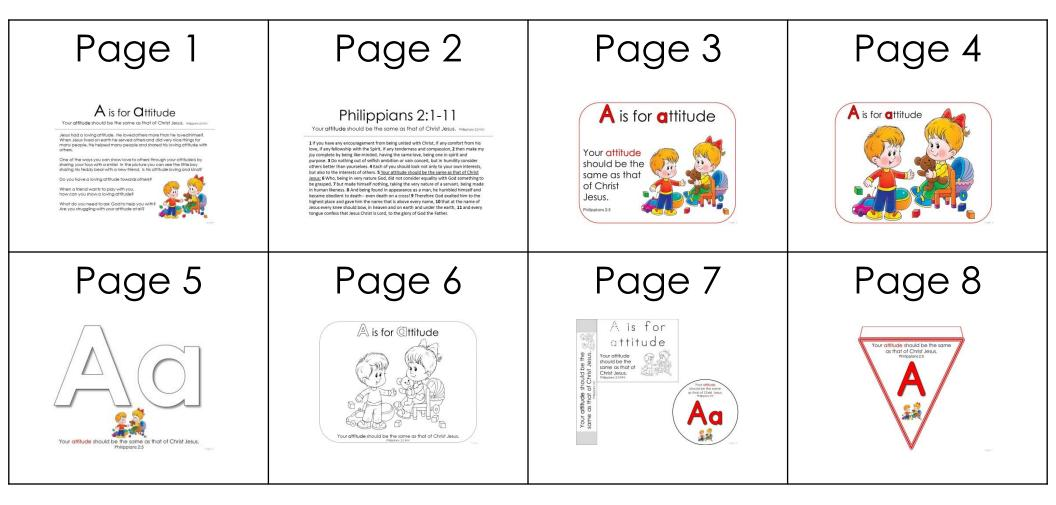
God's word is powerful and teaching it to our young ones in a fun and meaningful way is priceless. It is my prayer that the free version of Raising Lil' Rock Stars blesses families who use it.

God Bless,

### Cheat Sheet ~ Home

Print this as a reference to have the page numbers when planning.

© www.1plus1plus1equals1.com



## Home Teacher Helps

@ www.1plus1plus1eauals1.com

Page 1 ~ A simple story to illustrate the Bible verse on an early childhood level. Use this to guide your discussion or read exactly word for word.

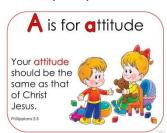
#### A is for attitude

Your attitude should be the same as that of Christ Jesus.

Page 2 ~ It is important to know the context of the verse you are teaching, on page 2 you will find the verses surrounding the key verse so you can read ahead of time to help you be prepared. This page is for the teacher to use alone, or if you have an advanced child you could use it together. If you are using it with a child, try to use a real Bible to look it up together to get practice finding books and verses!

Philippians 2:1-11

Page 3 ~ Display poster featuring the letter, word, image, and verse, This would be good to display for the duration of the weeks you are doing this lesson, to be switched out with each new letter {lesson}.



Page 4 ~ Use this to show your child{ren} as you are reading from page 1. Think of it as the "picture from the book."



Page 5 ~ Large letter sheet. For an individual child use this as a place to do something creative with the letter. Display this to make an ABC wall in your room, or put in a notebook to flip through.



Page 9 ~ Coloring sheet



Page 10 ~ One bracelet, one tracing card, and one display circle.



Page 11 ~ Display banner to hang up at home.



## Lesson Plan Idea

When using these verses with your own child at home here are some ideas, but please adapt to your needs!

### Day 1

- Display verse {page 3} somewhere in your homeschool classroom
- Read story {page 1} and show picture either from page 3 or page 4
- Color (page 6)

### Day 2

- Read story again (if child wants to) or just discuss verse and meaning
- Make bracelet {page 7}

### Day 3

- Read story again (if child wants to) or just discuss verse and meaning
- Do something creative with the blank letter A page {page 5}
   see many ideas here

### Day 4

- Read story or just discuss
- Trace letters on page 7, color also if child likes coloring, and put it in your mini book (use a 4x6 photo album, or laminate and add to a metal ring.)

**Wrap Up** ~ add creative letter page {pg 5}, coloring page {pg 6}, and main poster {pg 3} to a notebook so child can flip back through and have a keepsake. If you have space, take the display circle {pg 7}, or the triangular banner {pg 8} and make an ABC wall to add to each time you complete a new letter!

## W is for Wait

LORD, I **wait** for you; you will answer, Lord my God.

Psalm 38:15

Waiting can be hard. Waiting is really hard when you are waiting for something you really want. This little boys is waiting for his best friend to come over and play. He has been waiting all day and is very excited to see his buddy.

Sometimes we have to wait for things and we don't want to. Sometimes we wait on God also and this can be hard. We don't always understand God's ways or his timing. We need to remember to have patience and wait on God.

Next time you have to wait, you can remember to be patient. We don't always get exactly what we want, when we want it. Are you waiting for something right now? Can you be patient?

## Psalm 38 NIV

LORD, I **wait** for you; you will answer, Lord my God.


Psalm 38:15

### A psalm of David. A petition.

- <sup>1</sup>LORD, do not rebuke me in your anger or discipline me in your wrath.
- <sup>2</sup> Your arrows have pierced me, and your hand has come down on me.
- <sup>3</sup> Because of your wrath there is no health in my body; there is no soundness in my bones because of my sin.
- 4 My guilt has overwhelmed me like a burden too heavy to bear.
- <sup>5</sup> My wounds fester and are loathsome because of my sinful folly.
- <sup>6</sup>I am bowed down and brought very low; all day long I go about mourning.
- <sup>7</sup> My back is filled with searing pain; there is no health in my body.
- <sup>8</sup>I am feeble and utterly crushed; I groan in anguish of heart.
- <sup>9</sup> All my longings lie open before you, Lord; my sighing is not hidden from you.
- <sup>10</sup> My heart pounds, my strength fails me; even the light has gone from my eyes.
- <sup>11</sup> My friends and companions avoid me because of my wounds; my neighbors stay far away.

- 12 Those who want to kill me set their traps, those who would harm me talk of my ruin; all day long they scheme and lie.
- <sup>13</sup>I am like the deaf, who cannot hear, like the mute, who cannot speak;
- 14 I have become like one who does not hear, whose mouth can offer no reply.
- 15 LORD, I wait for you; you will answer, Lord my God.
- 16 For I said, "Do not let them gloat or exalt themselves over me when my feet slip."
- <sup>17</sup> For I am about to fall, and my pain is ever with me.
- <sup>18</sup> I confess my iniquity;
  I am troubled by my sin.
- <sup>19</sup> Many have become my enemies without cause<sup>[b]</sup>; those who hate me without reason are numerous.
- <sup>20</sup> Those who repay my good with evil lodge accusations against me, though I seek only to do what is good.
- <sup>21</sup> LORD, do not forsake me; do not be far from me, my God.
- <sup>22</sup> Come quickly to help me, my Lord and my Savior.


# wis for wait



LORD, I **wait** for you; you will answer, Lord my God.

Psalm 38:15






LORD, I **wait** for you; you will answer, Lord my God.

Psalm 38:15

## ₩ is for Wait




LORD, I **wait** for you; you will answer, Lord my God.

Psalm 38:15



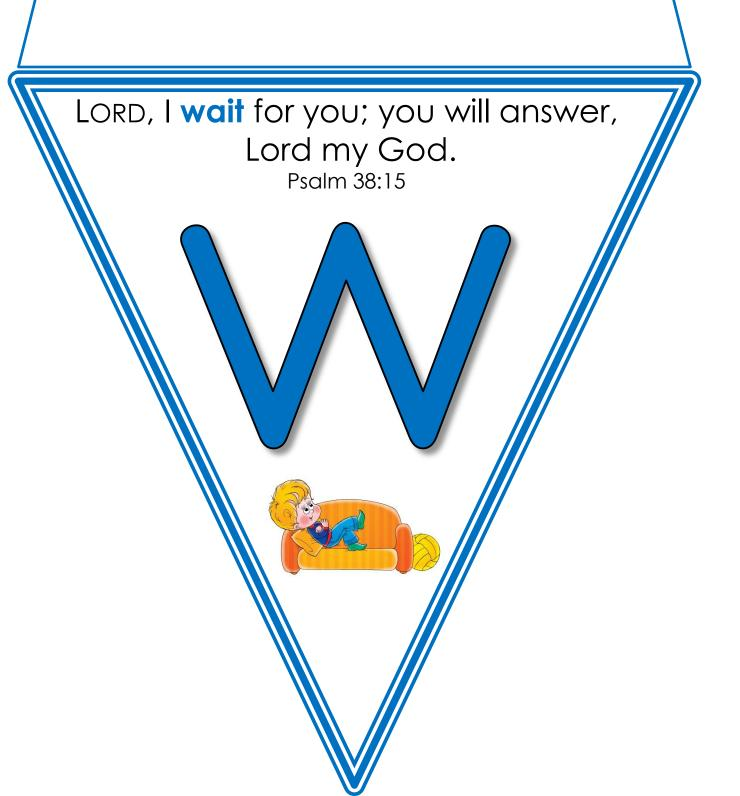
## is for www.ait

LORD, I wait for you; you will answer, Lord my God.
Psalm 38:15



LORD, I **wait** for you; you will answer, Lord my God. Psalm 38:15

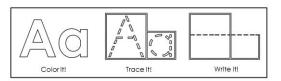




### Enjoying the FREE Home Version?

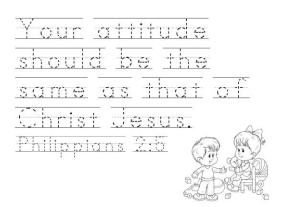
You may consider purchasing the full bundle for additional resources!

### Letter Tracing & Writing



Your attitude should be the same as that of Christ Jesus. Philippians 2:5

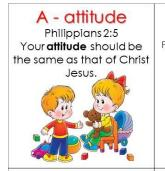
### Verse Tracing



#### Cut and Glue Verses

be the	be	should	attitude	Your
of Chris	of	that	as	same
		2	Philippians 2:5	Jesus.
			2:5	

#### Flashcard Set



## D - directs Psalm 19:11 God's word warns us of danger and directs us to hidden treasure.



#### B - believes

John 3:16
For God so loved the world that he gave his one and only Son, that whoever **believes** in him shall not perish but have eternal life.



### E - everything Philippians 2:14 Do everything without



#### C - created

Genesis 1:1 In the beginning God **created** the heavens and the earth.



### F - follow John 21:19 Then he said to him, 'Follow me!'



Home Bundle, you are given a private link and password that allows you to go to the main download page at any time. You can easily access the entire base bundle all in one folder and additional resources such as the ones shown on this page. Any new "extras" will also be added to this page and provided to all who have purchased at no additional cost. Plus, your purchase helps our family, thank you!

When you purchase the Raising Lil' Rock Stars

### **Buy Your Bundle Here!**