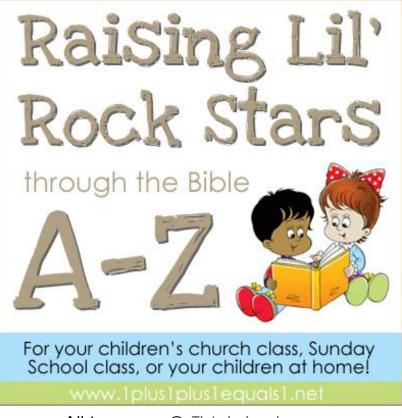
Raising Lil' Rock Stars Home Version

Letter Vv Thank you for downloading the FREE version!



All images © Thinkstock.com

Please do not share this file directly. When sharing, you may direct people to this link: <u>http://www.1plus1plus1equals1.com/raisinglilrockstars.html</u>

Questions? Email me to ask! www.1plus1plus1equals1.net/contact-me

Why I Offer the Home Version for Free...

When I began creating printables years ago, I felt very convicted to keep a vast majority of those printables FREE in order to help other families who had very tight budgets. When I did begin creating bundles and products to sell, I still held strong to this conviction. I always try to offer the base materials of any units I create for free while also offering a bundled option with extras for those who can afford it and would like to support our family through your purchase.

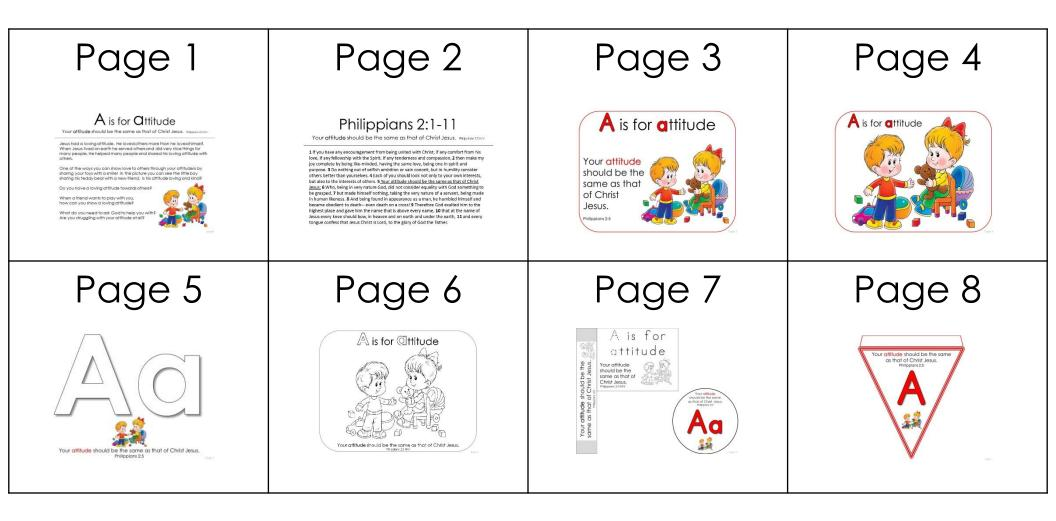
God's word is powerful and teaching it to our young ones in a fun and meaningful way is priceless. It is my prayer that the free version of Raising Lil' Rock Stars blesses families who use it.

> God Bless, Carisa

Cheat Sheet ~ Home

Print this as a reference to have the page numbers when planning.

©www.1plus1plus1equals1.com



Home Teacher Helps

<text><section-header><text><text><text><text><text><text><text></text></text></text></text></text></text></text></section-header></text>	Page 2 ~ It is important to know the context of the verse you are teaching, on page 2 you will find the verses surrounding the key verse so you can read ahead of time to help you be prepared. This page is for the teacher to use alone, or if you have an advanced child you could use it together. If you are using it with a child, try to use a real Bible to look it up together to get practice finding books and verses! Philppians 2:11 The term and the teacher to so the teacher to get practice finding books and verses! Philppians 2:12 The term and the teacher to so the teacher to get practice finding books and verses! Philppians 2:12 The teacher teacher to get practice finding books and the teacher to get practice finding books and verses! Philppians 2:12 The teacher teacher teacher to so the teacher teacher teacher teacher teacher teacher teacher teacher teacher teacher teacher teacher teacher teacher teacher teacher teacher teacher teacher teacher teacher teacher teacher teacher teacher teacher teacher teacher teacher teacher teacher teacher	Page 3 ~ Display poster featuring the letter, word, image, and verse, This would be good to display for the duration of the weeks you are doing this lesson, to be switched out with each new letter {lesson}.	Page 4 ~ Use this to show your child{ren} as you are reading from page 1. Think of it as the "picture from the book."
Page 5 ~ Large letter sheet. For an individual child use this as a place to do something creative with the letter. Display this to make an ABC wall in your room, or put in a notebook to flip through.	Page 9 ~ Coloring sheet	Page 10 ~ One bracelet, one tracing card, and one display circle.	Page 11 ~ Display banner to hang up at home.

Lesson Plan Idea

When using these verses with your own child at home here are some ideas, but please adapt to your needs!

Day 1

- Display verse {page 3} somewhere in your homeschool classroom
- Read story {page 1} and show picture either from page 3 or page 4
- Color {page 6}

Day 2

- Read story again {if child wants to} or just discuss verse and meaning
- Make bracelet {page 7}

Day 3

- Read story again {if child wants to} or just discuss verse and meaning
- Do something creative with the blank letter A page {page 5} see many ideas here

Day 4

- Read story or just discuss
- Trace letters on page 7, color also if child likes coloring, and put it in your mini book {use a 4x6 photo album, or laminate and add to a metal ring.}

Wrap Up ~ add creative letter page {pg 5}, coloring page {pg 6}, and main poster {pg 3} to a notebook so child can flip back through and have a keepsake. If you have space, take the display circle {pg 7}, or the triangular banner {pg 8} and make an ABC wall to add to each time you complete a new letter!

V is for Victory

But thanks be to God! He gives us the **victory** through our Lord Jesus Christ. 1 Corinthians 15:57

Learning to get dressed is hard! Can you put your own clothes on? This little girl was learning to put on her winter clothes and having a hard time. Finally, she was able to get her coat on and she felt a great feeling of victory! She wanted to give up, but she stuck with it and felt the victory of learning something new.

The Bible tells us that God gives us victory. We don't have to worry, we can trust that no matter what happens, God has the ultimate victory! Even when bad things happen in your life, You can know that God wins in the end, which means you win as a child of God! God has the ultimate victory over everything bad in this world!

The next time you are trying to do something difficult, remember that victory is a good feeling. Keep at it, don't give up and enjoy the feeling of victory!

© www.1plus1plus1equals1.com

1 Corinthians 15:50-58 NIV

But thanks be to God! He gives us the **victory** through our Lord Jesus Christ. 1 Corinthians 15:57

⁵⁰ I declare to you, brothers and sisters, that flesh and blood cannot inherit the kingdom of God, nor does the perishable inherit the imperishable. ⁵¹ Listen, I tell you a mystery: We will not all sleep, but we will all be changed— ⁵² in a flash, in the twinkling of an eye, at the last trumpet. For the trumpet will sound, the dead will be raised imperishable, and we will be changed. ⁵³ For the perishable must clothe itself with the imperishable, and the mortal with immortality. ⁵⁴ When the perishable has been clothed with the imperishable, and the mortal with immortality, then the saying that is written will come true: "Death has been swallowed up in victory."^[h]

⁵⁵ "Where, O death, is your victory?


Where, O death, is your sting?"

⁵⁶ The sting of death is sin, and the power of sin is the law. ⁵⁷ <u>But thanks be to</u> <u>God! He gives us the victory through our Lord Jesus Christ</u>.

⁵⁸ Therefore, my dear brothers and sisters, stand firm. Let nothing move you. Always give yourselves fully to the work of the Lord, because you know that your labor in the Lord is not in vain.








But thanks be to God! He gives us the **victory** through our Lord Jesus Christ. 1 Corinthians 15:57



 \bigvee is for

Wictory

But thanks be to God! He gives us the **victory** through our Lord Jesus Christ. 1 Corinthians 15:57



But thanks be to God! He gives us the **victory** through our Lord Jesus Christ. 1 Corinthians 15:57

Victory

But thanks be to God! He gives us the **victory** through our Lord Jesus Christ. 1 Corinthians 15:57

> But thanks be to God! He gives us the **victory** through our Lord Jesus Christ. 1 Corinthians 15:57

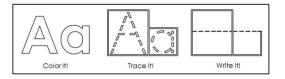
> > © www.1plus1plus1equals1.com



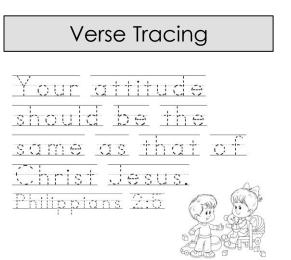
Enjoying the FREE Home Version?

You may consider purchasing the full bundle for additional resources!

Letter Tracing & Writing



Your attitude should be the same as that of Christ Jesus. Philippians 2:5



Cut and Glue Verses

Your	attitude	should	be	the
same	as	that	of	Christ
Jesus.	Philippians 2:5	<u>.</u>		

B - believes C - created Brilippians 2:5 John 3:16



When you purchase the Raising Lil' Rock Stars Home Bundle, you are given a private link and password that allows you to go to the main download page at any time. You can easily access the entire base bundle all in one folder and additional resources such as the ones shown on this page. Any new "extras" will also be added to this page and provided to all who have purchased at no additional cost. Plus, your purchase helps our family, thank you!

Buy Your Bundle Here!