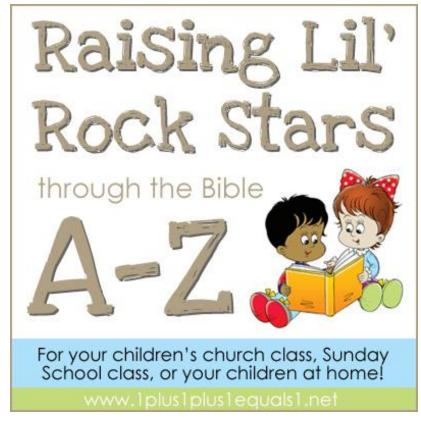
# Raising Lil' Rock Stars Home Version

# Letter Mm

Thank you for downloading the FREE version!

From 1+1+1=1



All images © Thinkstock.com

Please do not share this file directly.
When sharing, you may direct people to this link:
<a href="http://www.1plus1plus1equals1.com/raisinglilrockstars.html">http://www.1plus1plus1equals1.com/raisinglilrockstars.html</a>

Questions? Email me to ask! <a href="www.1plus1plus1equals1.net/contact-me">www.1plus1plus1equals1.net/contact-me</a>

## Why I Offer the Home Version for Free...

When I began creating printables years ago, I felt very convicted to keep a vast majority of those printables FREE in order to help other families who had very tight budgets. When I did begin creating bundles and products to sell, I still held strong to this conviction. I always try to offer the base materials of any units I create for free while also offering a bundled option with extras for those who can afford it and would like to support our family through your purchase.

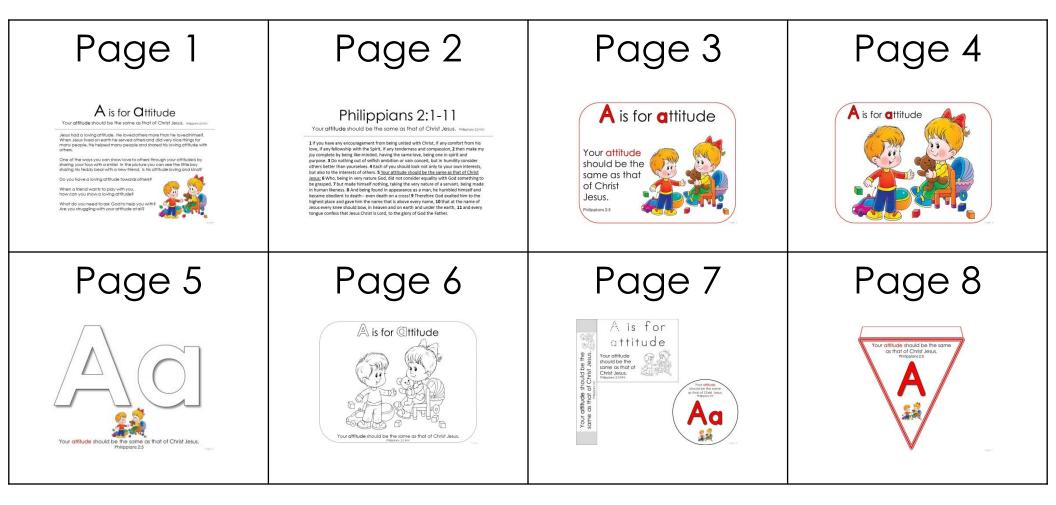
God's word is powerful and teaching it to our young ones in a fun and meaningful way is priceless. It is my prayer that the free version of Raising Lil' Rock Stars blesses families who use it.

God Bless,

## Cheat Sheet ~ Home

Print this as a reference to have the page numbers when planning.

© www.1plus1plus1equals1.com



# Home Teacher Helps

@ www.1plus1plus1eauals1.com

Page 1 ~ A simple story to illustrate the Bible verse on an early childhood level. Use this to guide your discussion or read exactly word for word.

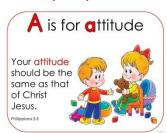
#### A is for attitude

Your attitude should be the same as that of Christ Jesus.

Page 2 ~ It is important to know the context of the verse you are teaching, on page 2 you will find the verses surrounding the key verse so you can read ahead of time to help you be prepared. This page is for the teacher to use alone, or if you have an advanced child you could use it together. If you are using it with a child, try to use a real Bible to look it up together to get practice finding books and verses!

Philippians 2:1-11

Page 3 ~ Display poster featuring the letter, word, image, and verse, This would be good to display for the duration of the weeks you are doing this lesson, to be switched out with each new letter {lesson}.



Page 4 ~ Use this to show your child{ren} as you are reading from page 1. Think of it as the "picture from the book."



Page 5 ~ Large letter sheet. For an individual child use this as a place to do something creative with the letter. Display this to make an ABC wall in your room, or put in a notebook to flip through.



Page 9 ~ Coloring sheet



Page 10 ~ One bracelet, one tracing card, and one display circle.



Page 11 ~ Display banner to hang up at home.



## Lesson Plan Idea

When using these verses with your own child at home here are some ideas, but please adapt to your needs!

### Day 1

- Display verse {page 3} somewhere in your homeschool classroom
- Read story {page 1} and show picture either from page 3 or page 4
- Color (page 6)

### Day 2

- Read story again (if child wants to) or just discuss verse and meaning
- Make bracelet {page 7}

### Day 3

- Read story again (if child wants to) or just discuss verse and meaning
- Do something creative with the blank letter A page {page 5}
   see many ideas here

### Day 4

- Read story or just discuss
- Trace letters on page 7, color also if child likes coloring, and put it in your mini book (use a 4x6 photo album, or laminate and add to a metal ring.)

**Wrap Up** ~ add creative letter page {pg 5}, coloring page {pg 6}, and main poster {pg 3} to a notebook so child can flip back through and have a keepsake. If you have space, take the display circle {pg 7}, or the triangular banner {pg 8} and make an ABC wall to add to each time you complete a new letter!

# M is for Mighty

Finally, be strong in the Lord and in his **mighty** power. Ephesians 6:10

Have you ever used a bow and arrow like this little boy? He felt really strong and mighty when he learned to use it.

The Bible tells us to be strong in the Lord and in his mighty power. After this verse God tells us about the Armor of God, have you ever heard of that? It talks about the belt of truth, the breastplate of righteousness, the shield of faith, the helmet of salvation and the sword of the Spirit. That's a lot of big words telling us to trust in God for our strength.

When you feel scared, worried, sad, or even angry; you can trust that God is with you and will get you through it. You can feel strong and mighty with Jesus by your side. Always pray and ask God to help you when you need him. Trust that he will give you strength.

# Ephesians 6:10-20 NIV

Finally, be strong in the Lord and in his **mighty** power. Ephesians 6:10

### The Armor of God

<sup>10</sup> Finally, be strong in the Lord and in his mighty power. <sup>11</sup> Put on the full armor of God, so that you can take your stand against the devil's schemes. <sup>12</sup> For our struggle is not against flesh and blood, but against the rulers, against the authorities, against the powers of this dark world and against the spiritual forces of evil in the heavenly realms. <sup>13</sup> Therefore put on the full armor of God, so that when the day of evil comes, you may be able to stand your ground, and after you have done everything, to stand. <sup>14</sup> Stand firm then, with the belt of truth buckled around your waist, with the breastplate of righteousness in place, <sup>15</sup> and with your feet fitted with the readiness that comes from the gospel of peace. <sup>16</sup> In addition to all this, take up the shield of faith, with which you can extinguish all the flaming arrows of the evil one. <sup>17</sup> Take the helmet of salvation and the sword of the Spirit, which is the word of God. <sup>18</sup> And pray in the Spirit on all occasions with all kinds of prayers and requests. With this in mind, be alert and always keep on praying for all the Lord's people. <sup>19</sup> Pray also for me, that whenever I speak, words may be given me so that I will fearlessly make known the mystery of the gospel, <sup>20</sup> for which I am an ambassador in chains. Pray that I may declare it fearlessly, as I should.

# is for mighty



Finally, be strong in the Lord and in his **mighty** power. Ephesians 6:10





Finally, be strong in the Lord and in his **mighty** power. Ephesians 6:10

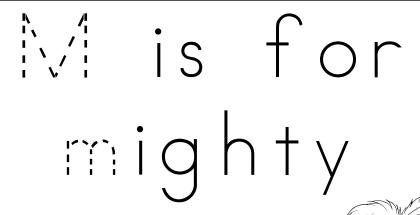


Mighty

Finally, be strong in the Lord and in his **mighty** power. Ephesians 6:10





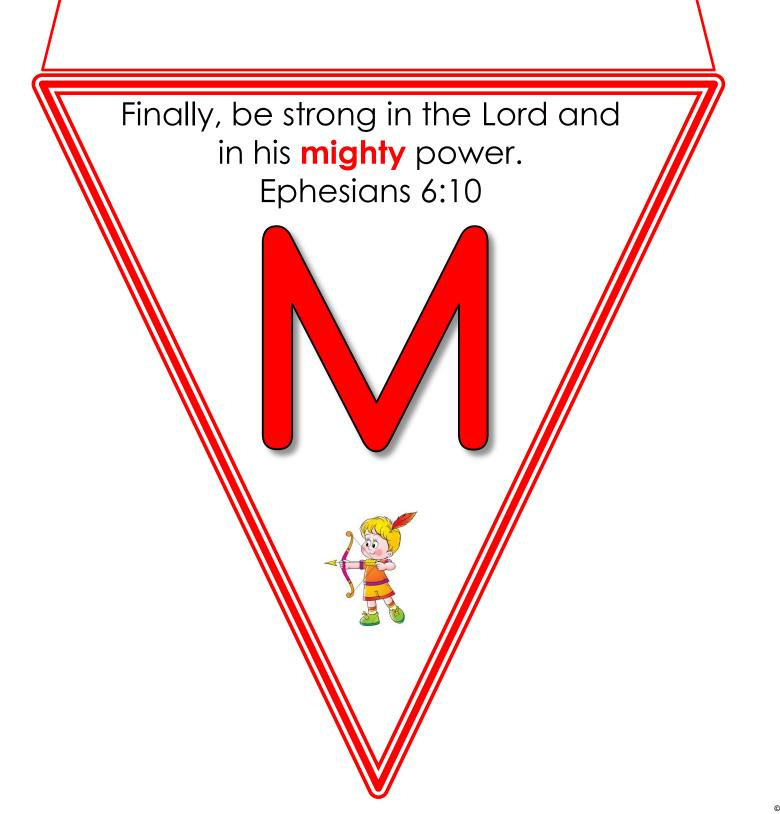


Finally, be strong in the Lord and in his mighty power. Ephesians 6:10

> Finally, be strong in the Lord and in his **mighty** power. Ephesians 6:10



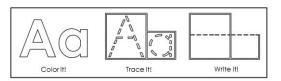
© www.1plus1plus1equals1.com



### Enjoying the FREE Home Version?

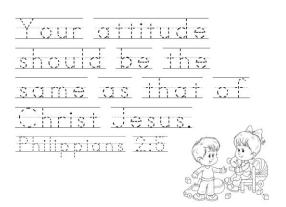
You may consider purchasing the full bundle for additional resources!

### Letter Tracing & Writing



Your attitude should be the same as that of Christ Jesus. Philippians 2:5

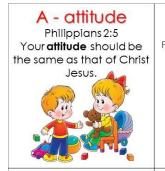
### Verse Tracing



### Cut and Glue Verses

nat of	
01	Christ
- A	
	Á

### Flashcard Set



# D - directs Psalm 19:11 God's word warns us of danger and directs us to hidden treasure.



### B - believes

John 3:16
For God so loved the world that he gave his one and only Son, that whoever **believes** in him shall not perish but have eternal life.



## E - everything Philippians 2:14 Do everything without



### C - created

Genesis 1:1 In the beginning God **created** the heavens and the earth.



## F - follow John 21:19 Then he said to him, 'Follow me!'



Home Bundle, you are given a private link and password that allows you to go to the main download page at any time. You can easily access the entire base bundle all in one folder and additional resources such as the ones shown on this page. Any new "extras" will also be added to this page and provided to all who have purchased at no additional cost. Plus, your purchase helps our family, thank you!

When you purchase the Raising Lil' Rock Stars

### **Buy Your Bundle Here!**