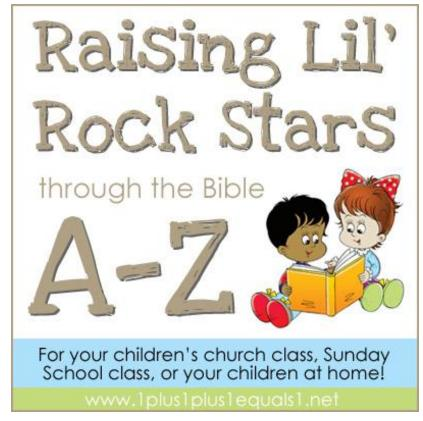
## Raising Lil' Rock Stars Home Version

## Letter li

Thank you for downloading the FREE version!

From 1+1+1=1



All images © Thinkstock.com

Please do not share this file directly.
When sharing, you may direct people to this link:
<a href="http://www.1plus1plus1equals1.com/raisinglilrockstars.html">http://www.1plus1plus1equals1.com/raisinglilrockstars.html</a>

Questions? Email me to ask! <a href="www.1plus1plus1equals1.net/contact-me">www.1plus1plus1equals1.net/contact-me</a>

### Why I Offer the Home Version for Free...

When I began creating printables years ago, I felt very convicted to keep a vast majority of those printables FREE in order to help other families who had very tight budgets. When I did begin creating bundles and products to sell, I still held strong to this conviction. I always try to offer the base materials of any units I create for free while also offering a bundled option with extras for those who can afford it and would like to support our family through your purchase.

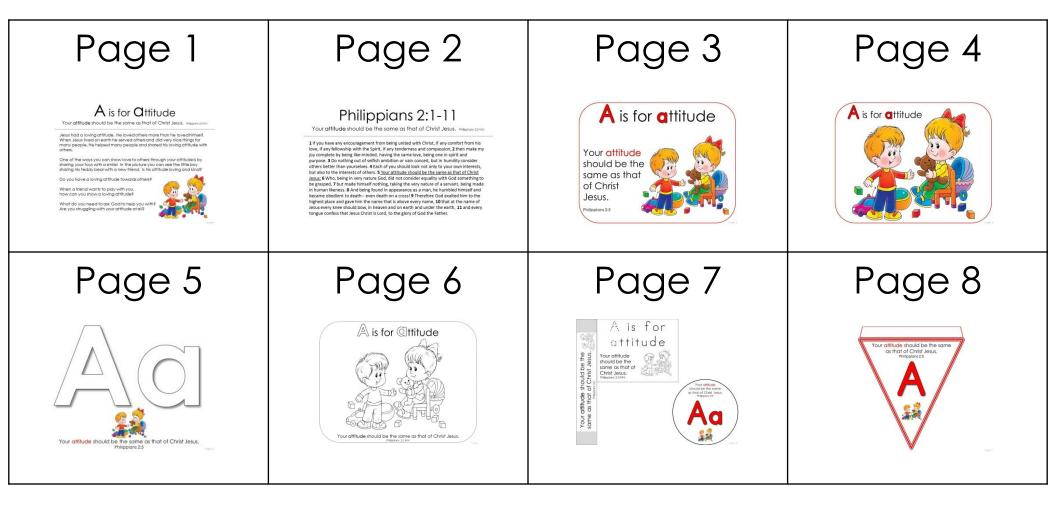
God's word is powerful and teaching it to our young ones in a fun and meaningful way is priceless. It is my prayer that the free version of Raising Lil' Rock Stars blesses families who use it.

God Bless,

### Cheat Sheet ~ Home

Print this as a reference to have the page numbers when planning.

© www.1plus1plus1equals1.com



## Home Teacher Helps

@ www.1plus1plus1eauals1.com

Page 1 ~ A simple story to illustrate the Bible verse on an early childhood level. Use this to guide your discussion or read exactly word for word.

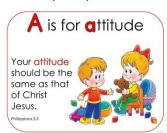
#### A is for attitude

Your attitude should be the same as that of Christ Jesus.

Page 2 ~ It is important to know the context of the verse you are teaching, on page 2 you will find the verses surrounding the key verse so you can read ahead of time to help you be prepared. This page is for the teacher to use alone, or if you have an advanced child you could use it together. If you are using it with a child, try to use a real Bible to look it up together to get practice finding books and verses!

Philippians 2:1-11

Page 3 ~ Display poster featuring the letter, word, image, and verse, This would be good to display for the duration of the weeks you are doing this lesson, to be switched out with each new letter {lesson}.



Page 4 ~ Use this to show your child{ren} as you are reading from page 1. Think of it as the "picture from the book."



Page 5 ~ Large letter sheet. For an individual child use this as a place to do something creative with the letter. Display this to make an ABC wall in your room, or put in a notebook to flip through.



Page 9 ~ Coloring sheet



Page 10 ~ One bracelet, one tracing card, and one display circle.



Page 11 ~ Display banner to hang up at home.



### Lesson Plan Idea

When using these verses with your own child at home here are some ideas, but please adapt to your needs!

### Day 1

- Display verse {page 3} somewhere in your homeschool classroom
- Read story {page 1} and show picture either from page 3 or page 4
- Color (page 6)

### Day 2

- Read story again (if child wants to) or just discuss verse and meaning
- Make bracelet {page 7}

### Day 3

- Read story again (if child wants to) or just discuss verse and meaning
- Do something creative with the blank letter A page {page 5}
   see many ideas here

### Day 4

- Read story or just discuss
- Trace letters on page 7, color also if child likes coloring, and put it in your mini book (use a 4x6 photo album, or laminate and add to a metal ring.)

**Wrap Up** ~ add creative letter page {pg 5}, coloring page {pg 6}, and main poster {pg 3} to a notebook so child can flip back through and have a keepsake. If you have space, take the display circle {pg 7}, or the triangular banner {pg 8} and make an ABC wall to add to each time you complete a new letter!

## ${f I}$ is for ${f i}$ mitate

Dear friend, do not **imitate** what is evil but what is good.

3 John 1:11a

Do you know what it means to imitate? If I smile, how can you imitate me? Right! You can smile too! Imitating means to copy and do the same.

Jesus teaches a lot in the Bible and he tells us to imitate him. We should try to be like Jesus in every way we can, because he is good.

This little girl is imitating her mom. She saw her mom be kind to someone who was sick. Her mom brought her sick friend a meal and some flowers. When the little girl's friend was sick, she wanted to imitate her mom's kind actions and do the same!

When you are looking for someone to imitate, be sure you are looking to Jesus and others who love Jesus.

How can you imitate Jesus?

## 3 John 1<sub>NIV</sub>

Dear friend, do not **imitate** what is evil but what is good.

3 John 1:11a

- <sup>1</sup>The elder, To my dear friend Gaius, whom I love in the truth.
- <sup>2</sup> Dear friend, I pray that you may enjoy good health and that all may go well with you, even as your soul is getting along well. <sup>3</sup> It gave me great joy when some believers came and testified about your faithfulness to the truth, telling how you continue to walk in it. <sup>4</sup> I have no greater joy than to hear that my children are walking in the truth.
- <sup>5</sup> Dear friend, you are faithful in what you are doing for the brothers and sisters, [a] even though they are strangers to you. <sup>6</sup> They have told the church about your love. Please send them on their way in a manner that honors God. <sup>7</sup> It was for the sake of the Name that they went out, receiving no help from the pagans. <sup>8</sup> We ought therefore to show hospitality to such people so that we may work together for the truth.
- <sup>9</sup>I wrote to the church, but Diotrephes, who loves to be first, will not welcome us. <sup>10</sup> So when I come, I will call attention to what he is doing, spreading malicious nonsense about us. Not satisfied with that, he even refuses to welcome other believers. He also stops those who want to do so and puts them out of the church.
- <sup>11</sup> <u>Dear friend, do not imitate what is evil but what is good.</u> Anyone who does what is good is from God. Anyone who does what is evil has not seen God. <sup>12</sup> Demetrius is well spoken of by everyone—and even by the truth itself. We also speak well of him, and you know that our testimony is true.

  <sup>13</sup> I have much to write you, but I do not want to do so with pen and ink. <sup>14</sup> I hope to see you soon, and we will talk face to face.
- Peace to you. The friends here send their greetings. Greet the friends there by name


# I is for imitate



Dear friend, do not **imitate** what is evil but what is good.

3 John 1:11a





Dear friend, do not **imitate** what is evil but what is good.

3 John 1:11a

## is for imitate



Dear friend, do not **imitate** what is evil but what is good.

3 John 1:11a



## lis for lmitate

Dear friend, do not **imitate** what is evil but what is good.
3 John 1:11a



Dear friend, do not imitate what is good.
3 John 1:11a



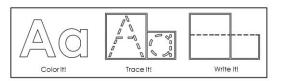
Dear friend, do not imitate what is evil but what is good.
3 John 1:11a



### Enjoying the FREE Home Version?

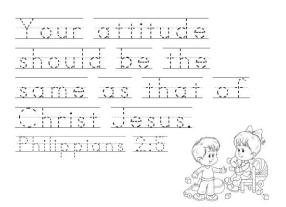
You may consider purchasing the full bundle for additional resources!

### Letter Tracing & Writing



Your attitude should be the same as that of Christ Jesus. Philippians 2:5

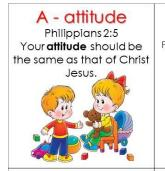
### Verse Tracing



#### Cut and Glue Verses

nat of	
01	Christ
- A	
	Á

#### Flashcard Set



## D - directs Psalm 19:11 God's word warns us of danger and directs us to hidden treasure.



#### B - believes

John 3:16
For God so loved the world that he gave his one and only Son, that whoever **believes** in him shall not perish but have eternal life.



### E - everything Philippians 2:14 Do everything without



#### C - created

Genesis 1:1 In the beginning God **created** the heavens and the earth.



### F - follow John 21:19 Then he said to him, 'Follow me!'



Home Bundle, you are given a private link and password that allows you to go to the main download page at any time. You can easily access the entire base bundle all in one folder and additional resources such as the ones shown on this page. Any new "extras" will also be added to this page and provided to all who have purchased at no additional cost. Plus, your purchase helps our family, thank you!

When you purchase the Raising Lil' Rock Stars

### **Buy Your Bundle Here!**