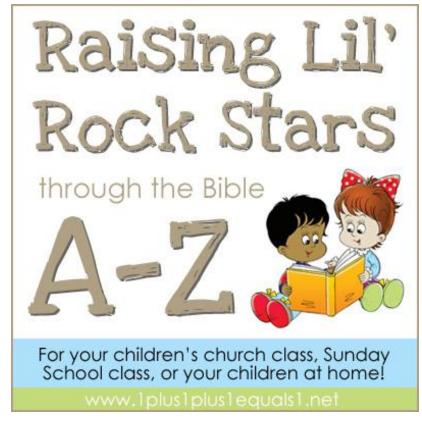
Raising Lil' Rock Stars Home Version

Letter Hh

Thank you for downloading the FREE version!

From 1+1+1=1



All images © Thinkstock.com

Please do not share this file directly.
When sharing, you may direct people to this link:
http://www.1plus1plus1equals1.com/raisinglilrockstars.html

Questions? Email me to ask! www.1plus1plus1equals1.net/contact-me

Why I Offer the Home Version for Free...

When I began creating printables years ago, I felt very convicted to keep a vast majority of those printables FREE in order to help other families who had very tight budgets. When I did begin creating bundles and products to sell, I still held strong to this conviction. I always try to offer the base materials of any units I create for free while also offering a bundled option with extras for those who can afford it and would like to support our family through your purchase.

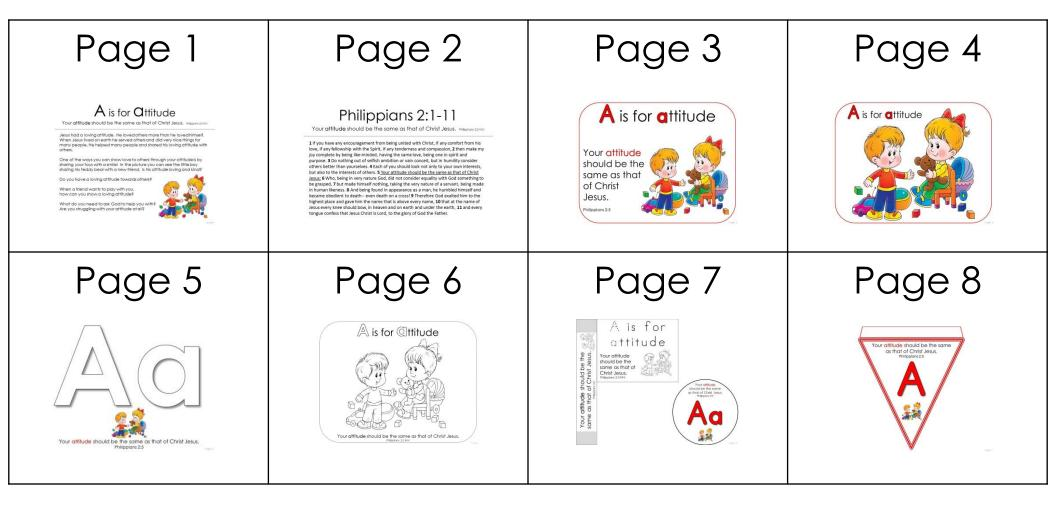
God's word is powerful and teaching it to our young ones in a fun and meaningful way is priceless. It is my prayer that the free version of Raising Lil' Rock Stars blesses families who use it.

God Bless,

Cheat Sheet ~ Home

Print this as a reference to have the page numbers when planning.

© www.1plus1plus1equals1.com



Home Teacher Helps

@ www.1plus1plus1eauals1.com

Page 1 ~ A simple story to illustrate the Bible verse on an early childhood level. Use this to guide your discussion or read exactly word for word.

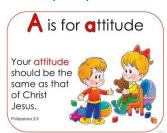
A is for attitude

Your attitude should be the same as that of Christ Jesus.

Page 2 ~ It is important to know the context of the verse you are teaching, on page 2 you will find the verses surrounding the key verse so you can read ahead of time to help you be prepared. This page is for the teacher to use alone, or if you have an advanced child you could use it together. If you are using it with a child, try to use a real Bible to look it up together to get practice finding books and verses!

Philippians 2:1-11

Page 3 ~ Display poster featuring the letter, word, image, and verse, This would be good to display for the duration of the weeks you are doing this lesson, to be switched out with each new letter {lesson}.



Page 4 ~ Use this to show your child{ren} as you are reading from page 1. Think of it as the "picture from the book."



Page 5 ~ Large letter sheet. For an individual child use this as a place to do something creative with the letter. Display this to make an ABC wall in your room, or put in a notebook to flip through.



Page 9 ~ Coloring sheet



Page 10 ~ One bracelet, one tracing card, and one display circle.



Page 11 ~ Display banner to hang up at home.



Lesson Plan Idea

When using these verses with your own child at home here are some ideas, but please adapt to your needs!

Day 1

- Display verse {page 3} somewhere in your homeschool classroom
- Read story {page 1} and show picture either from page 3 or page 4
- Color (page 6)

Day 2

- Read story again (if child wants to) or just discuss verse and meaning
- Make bracelet {page 7}

Day 3

- Read story again (if child wants to) or just discuss verse and meaning
- Do something creative with the blank letter A page {page 5}
 see many ideas here

Day 4

- Read story or just discuss
- Trace letters on page 7, color also if child likes coloring, and put it in your mini book (use a 4x6 photo album, or laminate and add to a metal ring.)

Wrap Up ~ add creative letter page {pg 5}, coloring page {pg 6}, and main poster {pg 3} to a notebook so child can flip back through and have a keepsake. If you have space, take the display circle {pg 7}, or the triangular banner {pg 8} and make an ABC wall to add to each time you complete a new letter!

H is for hearts

In him our hearts rejoice, for we trust in his holy name.

Psalm 33:21

Do you know what the word *rejoice* means? How about the word *celebrate*? Let's all give a joyful shout and clap our hands together! When our hearts rejoice, it often shows on our face and with our body. Sometime we make music to rejoice, sometimes we celebrate.

God says we rejoice when God is with us, but why? Why does having God in our hearts make us rejoice? When we trust God, we can relax and rest in his love. We can be certain of the things he tells us in his Bible. We can find peace in knowing that even when we don't understand things we can trust in his plan.

These kids are rejoicing, they are celebrating a birthday together, another year given by God. Do you enjoy your birthday? Every year on this earth is a gift from God. Rejoice in Him and trust in Him over your life!

Psalm 33 NIV

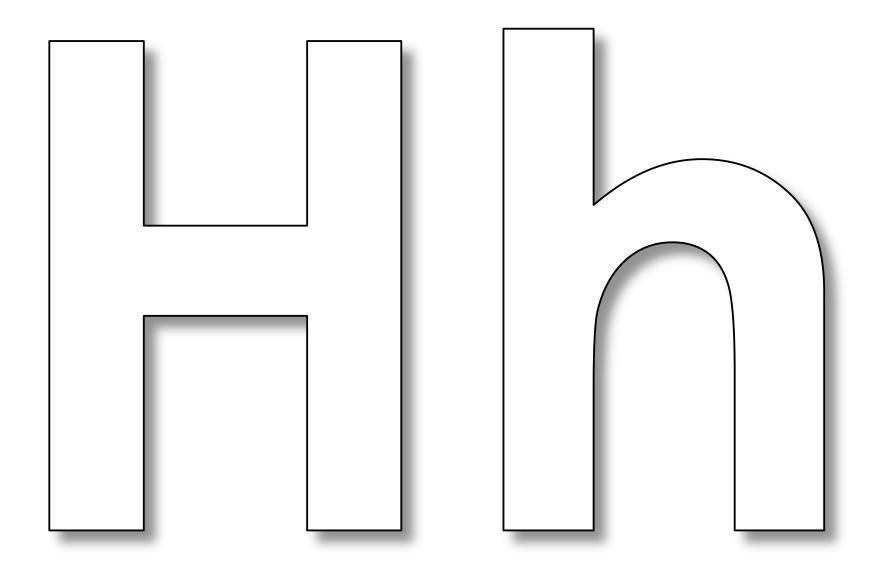
- ¹ Sing joyfully to the LORD, you righteous; it is fitting for the upright to praise him.
- ² Praise the LORD with the harp; make music to him on the ten-stringed lyre.
- ³ Sing to him a new song; play skillfully, and shout for joy.
- ⁴ For the word of the LORD is right and true; he is faithful in all he does.
- ⁵ The LORD loves righteousness and justice; the earth is full of his unfailing love.
- ⁶ By the word of the LORD the heavens were made, their starry host by the breath of his mouth.
- ⁷He gathers the waters of the sea into jars^[a]; he puts the deep into storehouses.
- ⁸ Let all the earth fear the LORD; let all the people of the world revere him.
- For he spoke, and it came to be; he commanded, and it stood firm.
- 10 The LORD foils the plans of the nations; he thwarts the purposes of the peoples.
- ¹¹ But the plans of the LORD stand firm forever, the purposes of his heart through all generations.

- ¹² Blessed is the nation whose God is the LORD, the people he chose for his inheritance.
- ¹³ From heaven the LORD looks down and sees all mankind;
- 14 from his dwelling place he watches all who live on earth—
- 15 he who forms the hearts of all, who considers everything they do.
- No king is saved by the size of his army; no warrior escapes by his great strength.
- ¹⁷ A horse is a vain hope for deliverance; despite all its great strength it cannot save.
- ¹⁸ But the eyes of the LORD are on those who fear him, on those whose hope is in his unfailing love,
- 19 to deliver them from death and keep them alive in famine.
- ²⁰ We wait in hope for the LORD; he is our help and our shield.
- ²¹ In him our hearts rejoice, for we trust in his holy name.
- ²² May your unfailing love be with us, LORD, even as we put our hope in you.

is for hearts



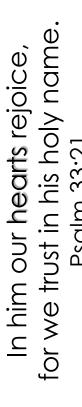


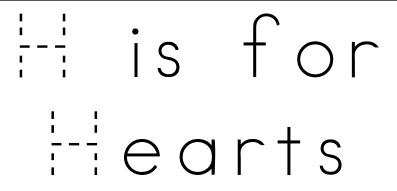




is for hearts








In him our hearts rejoice, for we trust in his holy name. Psalm 33:21



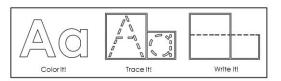




Enjoying the FREE Home Version?

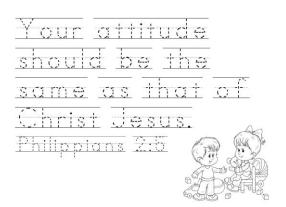
You may consider purchasing the full bundle for additional resources!

Letter Tracing & Writing



Your attitude should be the same as that of Christ Jesus. Philippians 2:5

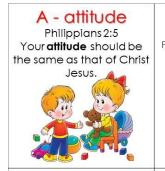
Verse Tracing



Cut and Glue Verses

be the	be	should	attitude	Your
of Chris	of	that	as	same
		2	Philippians 2:5	Jesus.
			2:5	

Flashcard Set



D - directs Psalm 19:11 God's word warns us of danger and directs us to hidden treasure.



B - believes

John 3:16
For God so loved the world that he gave his one and only Son, that whoever **believes** in him shall not perish but have eternal life.



E - everything Philippians 2:14 Do everything without



C - created

Genesis 1:1 In the beginning God **created** the heavens and the earth.



F - follow John 21:19 Then he said to him, 'Follow me!'



Home Bundle, you are given a private link and password that allows you to go to the main download page at any time. You can easily access the entire base bundle all in one folder and additional resources such as the ones shown on this page. Any new "extras" will also be added to this page and provided to all who have purchased at no additional cost. Plus, your purchase helps our family, thank you!

When you purchase the Raising Lil' Rock Stars

Buy Your Bundle Here!