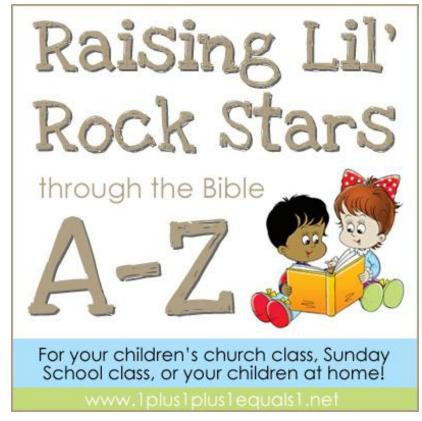
## Raising Lil' Rock Stars Home Version

# Letter Gg

Thank you for downloading the FREE version!

From 1+1+1=1



All images © Thinkstock.com

Please do not share this file directly.
When sharing, you may direct people to this link:
<a href="http://www.1plus1plus1equals1.com/raisinglilrockstars.html">http://www.1plus1plus1equals1.com/raisinglilrockstars.html</a>

Questions? Email me to ask! <a href="https://www.1plus1plus1equals1.net/contact-me">www.1plus1plus1equals1.net/contact-me</a>

## Why I Offer the Home Version for Free...

When I began creating printables years ago, I felt very convicted to keep a vast majority of those printables FREE in order to help other families who had very tight budgets. When I did begin creating bundles and products to sell, I still held strong to this conviction. I always try to offer the base materials of any units I create for free while also offering a bundled option with extras for those who can afford it and would like to support our family through your purchase.

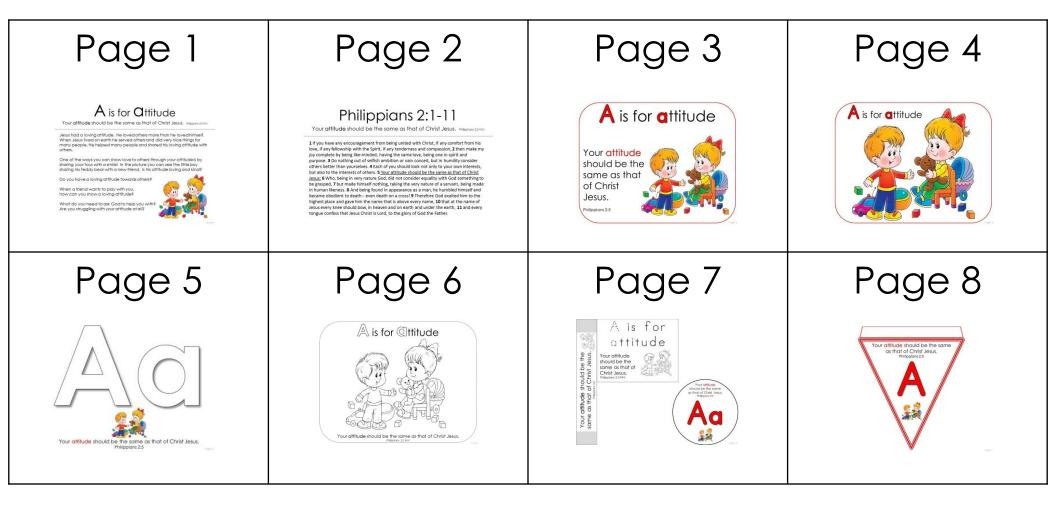
God's word is powerful and teaching it to our young ones in a fun and meaningful way is priceless. It is my prayer that the free version of Raising Lil' Rock Stars blesses families who use it.

God Bless,

## Cheat Sheet ~ Home

Print this as a reference to have the page numbers when planning.

© www.1plus1plus1equals1.com



# Home Teacher Helps

@ www.1plus1plus1eauals1.com

Page 1 ~ A simple story to illustrate the Bible verse on an early childhood level. Use this to guide your discussion or read exactly word for word.

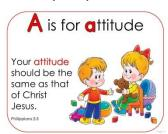
#### A is for attitude

Your attitude should be the same as that of Christ Jesus.

Page 2 ~ It is important to know the context of the verse you are teaching, on page 2 you will find the verses surrounding the key verse so you can read ahead of time to help you be prepared. This page is for the teacher to use alone, or if you have an advanced child you could use it together. If you are using it with a child, try to use a real Bible to look it up together to get practice finding books and verses!

Philippians 2:1-11

Page 3 ~ Display poster featuring the letter, word, image, and verse, This would be good to display for the duration of the weeks you are doing this lesson, to be switched out with each new letter {lesson}.



Page 4 ~ Use this to show your child{ren} as you are reading from page 1. Think of it as the "picture from the book."



Page 5 ~ Large letter sheet. For an individual child use this as a place to do something creative with the letter. Display this to make an ABC wall in your room, or put in a notebook to flip through.



Page 9 ~ Coloring sheet



Page 10 ~ One bracelet, one tracing card, and one display circle.



Page 11 ~ Display banner to hang up at home.



## Lesson Plan Idea

When using these verses with your own child at home here are some ideas, but please adapt to your needs!

### Day 1

- Display verse {page 3} somewhere in your homeschool classroom
- Read story {page 1} and show picture either from page 3 or page 4
- Color (page 6)

#### Day 2

- Read story again (if child wants to) or just discuss verse and meaning
- Make bracelet {page 7}

#### Day 3

- Read story again (if child wants to) or just discuss verse and meaning
- Do something creative with the blank letter A page {page 5} see many ideas here

#### Day 4

- Read story or just discuss
- Trace letters on page 7, color also if child likes coloring, and put it in your mini book (use a 4x6 photo album, or laminate and add to a metal ring.)

**Wrap Up** ~ add creative letter page {pg 5}, coloring page {pg 6}, and main poster {pg 3} to a notebook so child can flip back through and have a keepsake. If you have space, take the display circle {pg 7}, or the triangular banner {pg 8} and make an ABC wall to add to each time you complete a new letter!

# G is for go

Therefore **go** and make disciples of all nations, baptizing them in the name of the Father and of the Son and of the Holy Spirit, Matthew 28:19

Have you ever been on an airplane? Have you traveled on a bus or in a car? How about a train or a ship? There are many was of going from one place to another, you can even travel by simply walking.

How far have you traveled? Traveling does not always have to be going far, it can mean going somewhere different that's still close to you.

In the Bible Jesus commands us to go and make disciples of all nations. There are some tricky words in that verse. First, what are disciples? What are

nations? Disciples are followers of Jesus. Nations are all of the places in the world.

As a child, like the little boy in the airplane, its hard to just go, you need adults to take you. But isn't it nice to know you don't have to go far to share the Good News of Jesus with people? Who can you GO and share Jesus with?

## Matthew 28:16-20 NIV

Therefore **go** and make disciples of all nations, baptizing them in the name of the Father and of the Son and of the Holy Spirit,

Matthew 28:19


#### **The Great Commission**


Then the eleven disciples went to Galilee, to the mountain where Jesus had told them to go. 17 When they saw him, they worshiped him; but some doubted. 18 Then Jesus came to them and said, "All authority in heaven and on earth has been given to me. 19 Therefore go and make disciples of all nations, baptizing them in the name of the Father and of the Son and of the Holy Spirit, 20 and teaching them to obey everything I have commanded you. And surely I am with you always, to the very end of the age."

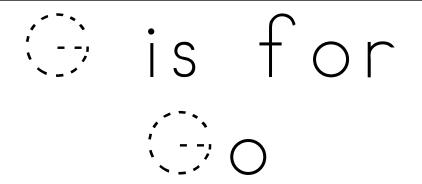













Therefore **go** and make disciples of all nations, baptizing them in the name of the Father and of the Son and of the Holy Spirit,

Matthew 28:19

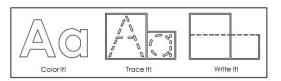




## Enjoying the FREE Home Version?

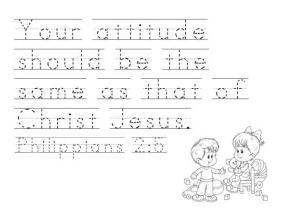
You may consider purchasing the full bundle for additional resources!

#### Letter Tracing & Writing



Your attitude should be the same as that of Christ Jesus. Philippians 2:5

#### Verse Tracing



#### Cut and Glue Verses

Your	attitude	should	be	the
same	as	that	of	Christ
Jesus.	Philippians 2:5	2.4		

#### Flashcard Set



When you purchase the Raising Lil' Rock Stars Home Bundle, you are given a private link and password that allows you to go to the main download page at any time. You can easily access the entire base bundle all in one folder and additional resources such as the ones shown on this page. Any new "extras" will also be added to this page and provided to all who have purchased at no additional cost. Plus, your purchase helps our family, thank you!

### **Buy Your Bundle Here!**