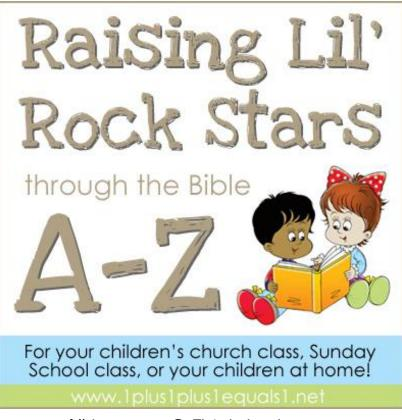
Raising Lil' Rock Stars Home Version

Letter Ee Thank you for downloading the FREE version!



All images © Thinkstock.com

Please do not share this file directly. When sharing, you may direct people to this link: <u>http://www.1plus1plus1equals1.com/raisinglilrockstars.html</u>

Questions? Email me to ask! www.lpluslpluslequalsl.net/contact-me

Why I Offer the Home Version for Free...

When I began creating printables years ago, I felt very convicted to keep a vast majority of those printables FREE in order to help other families who had very tight budgets. When I did begin creating bundles and products to sell, I still held strong to this conviction. I always try to offer the base materials of any units I create for free while also offering a bundled option with extras for those who can afford it and would like to support our family through your purchase.

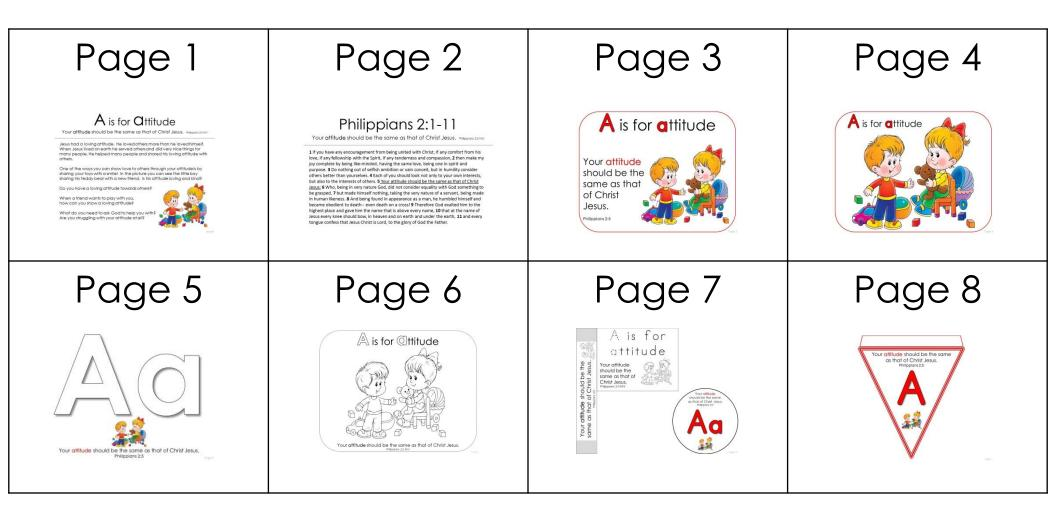
God's word is powerful and teaching it to our young ones in a fun and meaningful way is priceless. It is my prayer that the free version of Raising Lil' Rock Stars blesses families who use it.

> God Bless, Carisa

Cheat Sheet ~ Home

Print this as a reference to have the page numbers when planning.

owww.1plus1eguals1.com



Home Teacher Helps

<text><section-header><text><text><text><text><text><text><text></text></text></text></text></text></text></text></section-header></text>	Page 2 ~ It is important to know the context of the verse you are teaching, on page 2 you will find the verses surrounding the key verse so you can read ahead of time to help you be prepared. This page is for the teacher to use alone, or if you have an advanced child you could use it together. If you are using it with a child, try to use a real Bible to look it up together to get practice finding books and verses! <u>Phippins 2:1-11</u> Nate verse verse verses	Page 3 ~ Display poster featuring the letter, word, image, and verse, This would be good to display for the duration of the weeks you are doing this lesson, to be switched out with each new letter {lesson}.	Page 4 ~ Use this to show your child{ren} as you are reading from page 1. Think of it as the "picture from the book."
Page 5 ~ Large letter sheet. For an individual child use this as a place to do something creative with the letter. Display this to make an ABC wall in your room, or put in a notebook to flip through.	Page 9 ~ Coloring sheet	Page 10 ~ One bracelet, one tracing card, and one display circle.	Page 11 ~ Display banner to hang up at home.

Lesson Plan Idea

When using these verses with your own child at home here are some ideas, but please adapt to your needs!

Day 1

- Display verse {page 3} somewhere in your homeschool classroom
- Read story {page 1} and show picture either from page 3 or page 4
- Color {page 6}

Day 2

- Read story again {if child wants to} or just discuss verse and meaning
- Make bracelet {page 7}

Day 3

- Read story again {if child wants to} or just discuss verse and meaning
- Do something creative with the blank letter A page {page 5} see many ideas here

Day 4

- Read story or just discuss
- Trace letters on page 7, color also if child likes coloring, and put it in your mini book {use a 4x6 photo album, or laminate and add to a metal ring.}

Wrap Up ~ add creative letter page {pg 5}, coloring page {pg 6}, and main poster {pg 3} to a notebook so child can flip back through and have a keepsake. If you have space, take the display circle {pg 7}, or the triangular banner {pg 8} and make an ABC wall to add to each time you complete a new letter!

E is for Everything

Do everything without grumbling or arguing.

Philippians 2:14

Do you know what the word *humble* means? How about the word selfless? The words humble and selfless are words used to describe Jesus. I really hope those can be words to describe me too!

Being humble means we don't think we are better than someone else. To be selfless means we think of others before ourselves. The opposite of being humble is being prideful. When you are selfish, you think more of yourself than others.

This little girl's Mom asked her to wash the dishes and at first she wanted to complain and argue, which would have been selfish and prideful. She chose to remember God's word and serve her family with humility and a good attitude.

How can you be more humble and selfless at home?

Philippians 2:1-18 NIV

Do everything without grumbling or arguing.

Philippians 2:14

Imitating Christ's Humility

2 Therefore if you have any encouragement from being united with Christ, if any comfort from his love, if any common sharing in the Spirit, if any tenderness and compassion, ² then make my joy complete by being like-minded, having the same love, being one in spirit and of one mind. ³Do nothing out of selfish ambition or vain conceit. Rather, in humility value others above yourselves,⁴ not looking to your own interests but each of you to the interests of the others. ⁵In your relationships with one another, have the same mindset as Christ Jesus: ⁶Who, being in very nature^[D] God, did not consider equality with God something to be used to his own advantage; ⁷rather, he made himself nothing by taking the very nature^[D] of a servant, being made in human likeness. ⁸And being found in appearance as a man, he humbled himself by becoming obedient to death—even death on a cross! ⁹Therefore God exalted him to the highest place and gave him the name that is above every name, ¹⁰that at the name of Jesus every knee should bow, in heaven and on earth and under the earth, ¹¹ and every tongue acknowledge that Jesus Christ is Lord, to the glory of God the Father.

Do Everything Without Grumbling

¹² Therefore, my dear friends, as you have always obeyed—not only in my presence, but now much more in my absence—continue to work out your salvation with fear and trembling, ¹³ for it is God who works in you to will and to act in order to fulfill his good purpose. ¹⁴ <u>Do everything without grumbling or</u> <u>arguing</u>, ¹⁵ so that you may become blameless and pure, "children of God without fault in a warped and crooked generation."^[C] Then you will shine among them like stars in the sky ¹⁶ as you hold firmly to the word of life. And then I will be able to boast on the day of Christ that I did not run or labor in vain. ¹⁷ But even if I am being poured out like a drink offering on the sacrifice and service coming from your faith, I am glad and rejoice with all of you.¹⁸ So you too should be glad and rejoice with me.



Do everything without grumbling or arguing.


Philippians 2:14

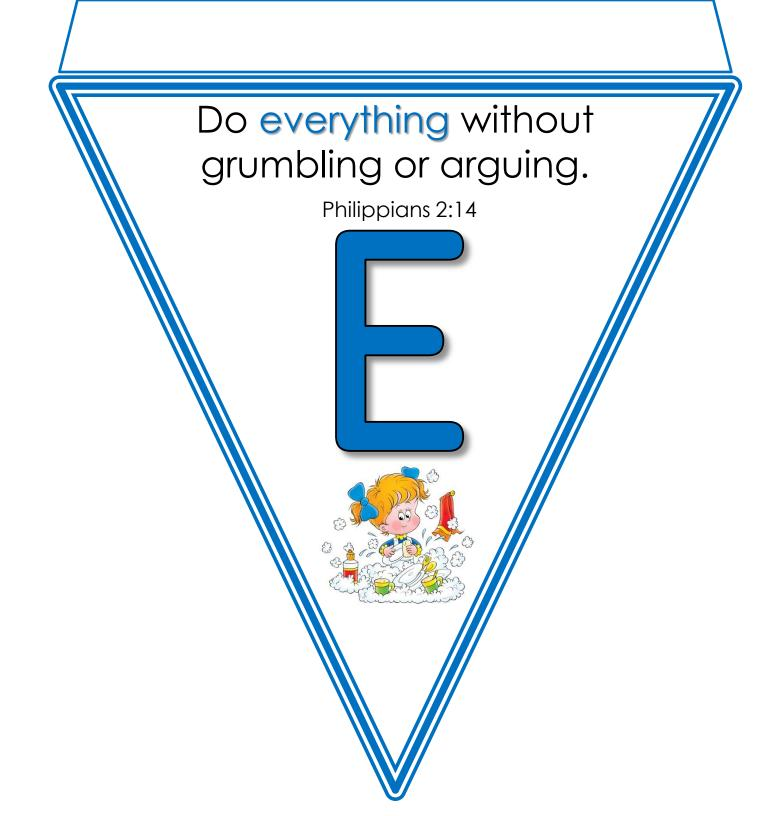




Philippians 2:14







Enjoying the FREE Home Version? You may consider purchasing the full bundle for additional resources!

Letter Tracing & Writing



Your attitude should be the same as that of Christ Jesus. Philippians 2:5

Verse Tracing Your attitude should be the same as that of Christ Jesus. Philippians 2:5

Cut and Glue Verses

Your	attitude	should	be	the
same	as	that	of	Christ
Jesus.	Philippians 2:5	<u>.</u>		

Flashcard Set



When you purchase the Raising Lil' Rock Stars Home Bundle, you are given a private link and password that allows you to go to the main download page at any time. You can easily access the entire base bundle all in one folder and additional resources such as the ones shown on this page. Any new "extras" will also be added to this page and provided to all who have purchased at no additional cost. Plus, your purchase helps our family, thank you!

Buy Your Bundle Here!