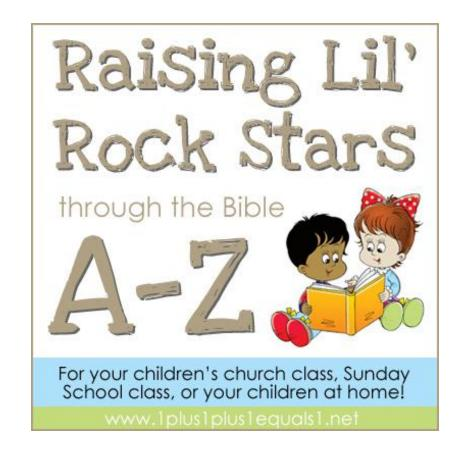
# Raising Lil' Rock Stars Home Version

# Letter Cc

Thank you for downloading the FREE version!

From 1+1+1=1



Please do not share this file directly.
When sharing, you may direct people to this link:
<a href="http://www.1plus1plus1equals1.com/raisinglilrockstars.html">http://www.1plus1plus1equals1.com/raisinglilrockstars.html</a>

Questions? Email me to ask! <a href="www.1plus1plus1equals1.net/contact-me">www.1plus1plus1equals1.net/contact-me</a>

# Why I Offer the Home Version for Free...

When I began creating printables years ago, I felt very convicted to keep a vast majority of those printables FREE in order to help other families who had very tight budgets. When I did begin creating bundles and products to sell, I still held strong to this conviction. I always try to offer the base materials of any units I create for free while also offering a bundled option with extras for those who can afford it and would like to support our family through your purchase.

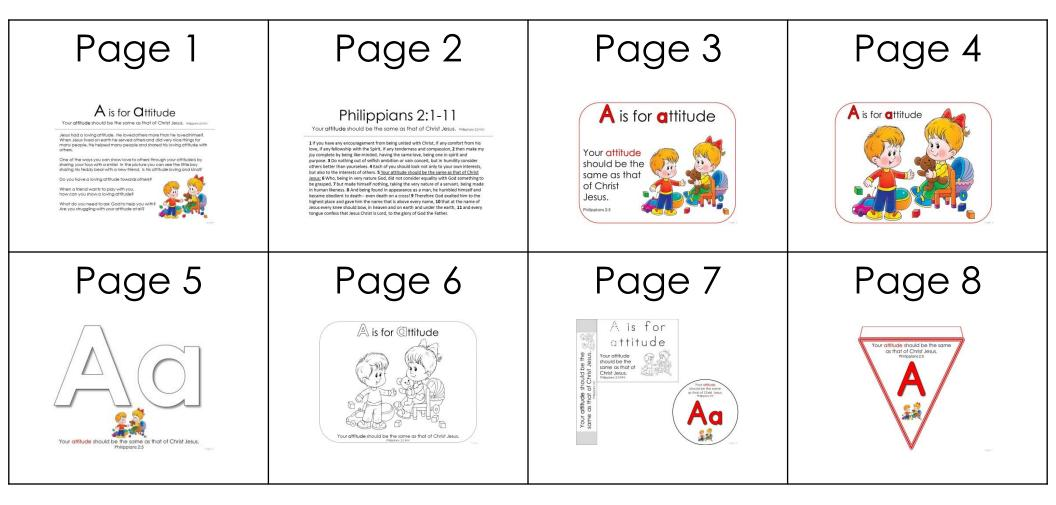
God's word is powerful and teaching it to our young ones in a fun and meaningful way is priceless. It is my prayer that the free version of Raising Lil' Rock Stars blesses families who use it.

God Bless,

# Cheat Sheet ~ Home

Print this as a reference to have the page numbers when planning.

© www.1plus1plus1equals1.com



# Home Teacher Helps

@ www.1plus1plus1eauals1.com

Page 1 ~ A simple story to illustrate the Bible verse on an early childhood level. Use this to guide your discussion or read exactly word for word.

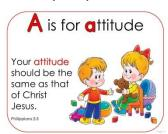
### A is for attitude

Your attitude should be the same as that of Christ Jesus.

Page 2 ~ It is important to know the context of the verse you are teaching, on page 2 you will find the verses surrounding the key verse so you can read ahead of time to help you be prepared. This page is for the teacher to use alone, or if you have an advanced child you could use it together. If you are using it with a child, try to use a real Bible to look it up together to get practice finding books and verses!

Philippians 2:1-11

Page 3 ~ Display poster featuring the letter, word, image, and verse, This would be good to display for the duration of the weeks you are doing this lesson, to be switched out with each new letter {lesson}.



Page 4 ~ Use this to show your child{ren} as you are reading from page 1. Think of it as the "picture from the book."



Page 5 ~ Large letter sheet. For an individual child use this as a place to do something creative with the letter. Display this to make an ABC wall in your room, or put in a notebook to flip through.



Page 9 ~ Coloring sheet



Page 10 ~ One bracelet, one tracing card, and one display circle.



Page 11 ~ Display banner to hang up at home.



# Lesson Plan Idea

When using these verses with your own child at home here are some ideas, but please adapt to your needs!

### Day 1

- Display verse {page 3} somewhere in your homeschool classroom
- Read story {page 1} and show picture either from page 3 or page 4
- Color (page 6)

### Day 2

- Read story again (if child wants to) or just discuss verse and meaning
- Make bracelet {page 7}

### Day 3

- Read story again (if child wants to) or just discuss verse and meaning
- Do something creative with the blank letter A page {page 5}

### Day 4

- Read story or just discuss
- Trace letters on page 7, color also if child likes coloring, and put it in your mini book (use a 4x6 photo album, or laminate and add to a metal ring.)

**Wrap Up** ~ add creative letter page {pg 5}, coloring page {pg 6}, and main poster {pg 3} to a notebook so child can flip back through and have a keepsake. If you have space, take the display circle {pg 7}, or the triangular banner {pg 8} and make an ABC wall to add to each time you complete a new letter!

# C is for Created

In the beginning God created the heavens and the earth.

Genesis 1:1

God made everything! He made you, me, and everything you can see and imagine. God created this beautiful world for us to live in because he loves us!

God is creative! God designed us to be creative too.

This little boy and girl like to create with their crayons, markers, colored pencils and paint. Which of those is your favorite?

Can you imagine God using a crayon to color the world? When you walk outside today, be sure to notice the beautiful colors he created and used in his world.

Which is your very favorite color? Where do you see that color in God's beautiful world?



# Genesis 1

In the beginning God created the heavens and the earth.

Genesis 1:1

1 In the beginning, God created the heavens and the earth. 2 The earth was without form and void, and darkness was over the face of the deep. And the Spirit of God was hovering over the face of the waters. <sup>3</sup> And God said, "Let there be light," and there was light. <sup>4</sup> And God saw that the light was good. And God separated the light from the darkness. <sup>5</sup> God called the light Day, and the darkness he called Night. And there was evening and there was morning, the first day. <sup>6</sup> And God said, "Let there be an expanse<sup>[a]</sup> in the midst of the waters, and let it separate the waters from the waters." <sup>7</sup> And God made b the expanse and separated the waters that were under the expanse from the waters that were above the expanse. And it was so. 8 And God called the expanse Heaven. [c] And there was evening and there was morning, the second day. 9 And God said, "Let the waters under the heavens be gathered together into one place, and let the dry land appear." And it was so. 10 God called the dry land Earth, and the waters that were gathered together he called Seas. And God saw that it was good. 11 And God said, "Let the earth sprout vegetation, plants [e] yielding seed, and fruit trees bearing fruit in which is their seed, each according to its kind, on the earth." And it was so. 12 The earth brought forth vegetation, plants yielding seed according to their own kinds, and trees bearing fruit in which is their seed, each according to its kind. And God saw that it was good. 13 And there was evening and there was morning, the third day.

<sup>14</sup> And God said, "Let there be lights in the expanse of the heavens to separate the day from the night. And let them be for signs and for seasons, and for days and years, and let them be lights in the expanse of the heavens to give light upon the earth." And it was so. And God made the two great lights—the greater light to rule the day and the lesser light to rule the night—and the stars. And God set them in the expanse of the heavens to give light on the earth,

# Genesis 1

In the beginning God created the heavens and the earth.

Genesis 1:1

<sup>18</sup> to rule over the day and over the night, and to separate the light from the darkness. And God saw that it was good. 19 And there was evening and there was morning, the fourth day. 20 And God said, "Let the waters swarm with swarms of living creatures, and let birds above the earth across the expanse of the heavens." <sup>21</sup> So God created the great sea creatures and every living creature that moves, with which the waters swarm, according to their kinds, and every winged bird according to its kind. And God saw that it was good. <sup>22</sup> And God blessed them, saying, "Be fruitful and multiply and fill the waters in the seas, and let birds multiply on the earth." <sup>23</sup> And there was evening and there was morning, the fifth day. <sup>24</sup> And God said, "Let the earth bring forth living creatures according to their kinds—livestock and creeping things and beasts of the earth according to their kinds." And it was so. 25 And God made the beasts of the earth according to their kinds and the livestock according to their kinds, and everything that creeps on the ground according to its kind. And God saw that it was good. <sup>26</sup> Then God said, "Let us make man<sup>11</sup> in our image, after our likeness. And let them have dominion over the fish of the sea and over the birds of the heavens and over the livestock and over all the earth and over every creeping thing that creeps on the earth." <sup>27</sup> So God created man in his own image, in the image of God he created him; male and female he created them. <sup>28</sup> And God blessed them. And God said to them, "Be fruitful and multiply and fill the earth and subdue it, and have dominion over the fish of the sea and over the birds of the heavens and over every living thing that moves on the earth." <sup>29</sup> And God said, "Behold, I have given you every plant yielding seed that is on the face of all the earth, and every tree with seed in its fruit. You shall have them for food. 30 And to every beast of the earth and to every bird of the heavens and to everything that creeps on the earth, everything that has the breath of life, I have given every green plant for food." And it was so. 31 And God saw everything that he had made, and behold, it was very good. And there was evening and there was morning, the sixth day.

# is for created




In the beginning God created the heavens and the earth.

Genesis 1:1

# C is for created

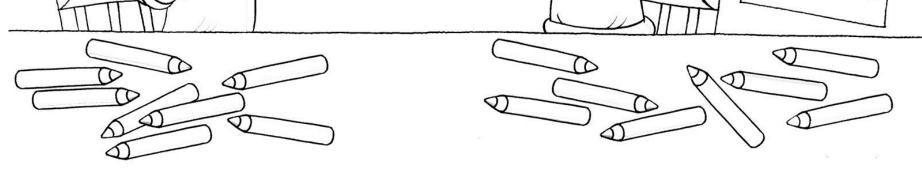




In the beginning God created the heavens and the earth.

Genesis 1:1

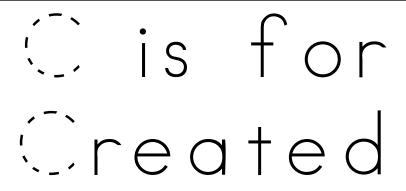
# is for Created




In the beginning God created the heavens and the earth.

Genesis 1:1

# In the beginning God created the heavens and the earth Genesis 1:



In the beginning God created the heavens and the earth.
Genesis 1:1



In the beginning God created the heavens and the earth.

Genesis 1:1



In the beginning God created the heavens and the earth.

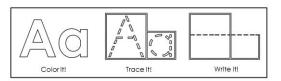
Genesis 1:1



## Enjoying the FREE Home Version?

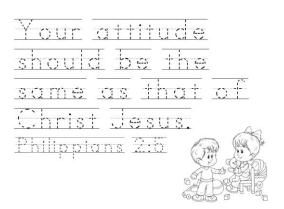
You may consider purchasing the full bundle for additional resources!

### Letter Tracing & Writing



Your attitude should be the same as that of Christ Jesus. Philippians 2:5

### Verse Tracing



### Cut and Glue Verses

Your	attitude	should	be	the
same	as	that	of	Christ
Jesus.	Philippians 2:5	2.4		

### Flashcard Set



When you purchase the Raising Lil' Rock Stars Home Bundle, you are given a private link and password that allows you to go to the main download page at any time. You can easily access the entire base bundle all in one folder and additional resources such as the ones shown on this page. Any new "extras" will also be added to this page and provided to all who have purchased at no additional cost. Plus, your purchase helps our family, thank you!

### **Buy Your Bundle Here!**