Hi! Thank you for visiting <a href="https://linear.com/

If you want to share, you may share these forms with others by sharing a link to my blog or to the page that hosts these files. Please do not link directly to just the PDF files (the link you are at now).


It is my prayer that others are blessed through my blog and any files I share!!!

~If you ever notice a typo, please let me know, a few slip by me now and then and I certainly want to fix them!

God Bless.


**This file was created 12/2010

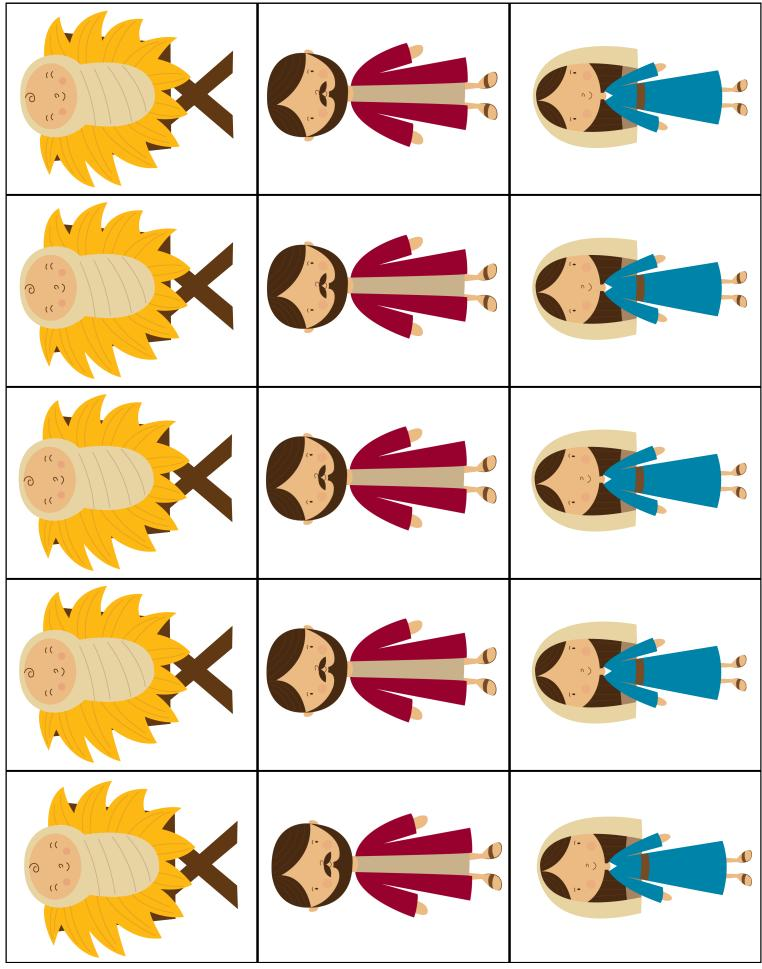
Images used in this Preschool Pack are used with permission from **Stockberry Studio**.





Help the shepherd get to Baby Jesus






© www.1plus1plus1equals1.com

rips to make 1 long patterning board. Use the images on nt patterns with your child!	
Cut out and tape together the two strips to make 1 long patter the previous page to work on different patterns with your child!	
Cut out and tape to the previous page	

Animals with Baby Jesus





A donkey is with baby Jesus.




A cow is with baby Jesus.

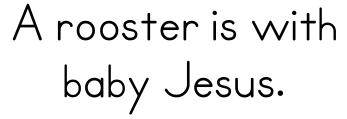


A horse is with baby Jesus.



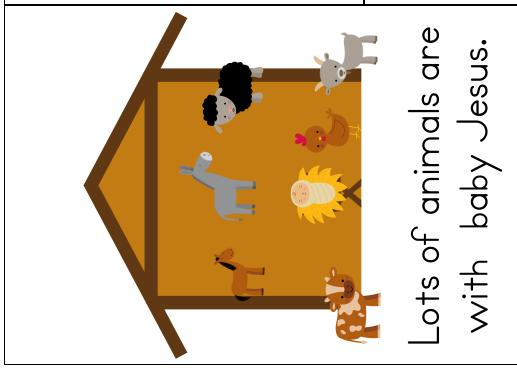
A sheep is with baby Jesus.







A goat is with baby Jesus.



People

Animals

Cut and glue the pictures into the correct boxes.



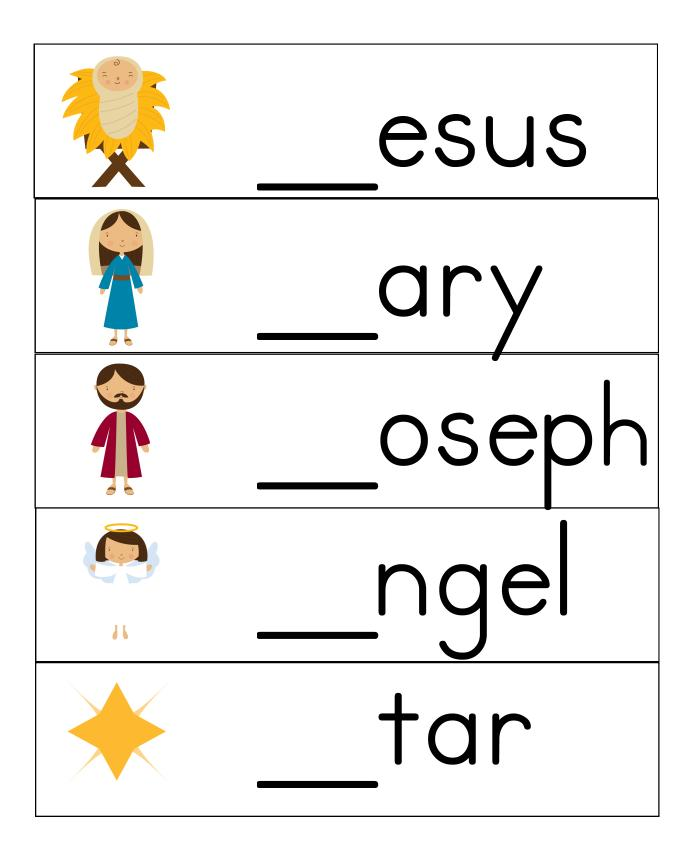
Christmas Counting

Trace the numbers and then draw a line to match the correct number to the correct group.



Beginning Sound Cards

Use as a worksheet or laminate and cut out to use with a dry erase marker.



Beginning Sound Cards

Use as a worksheet or laminate and cut out to use with a dry erase marker.

