Hi! Thank you for visiting <a href="https://linear.com/

If you want to share, you may share these forms with others by sharing a link to my blog or to the page that hosts these files. Please do not link directly to just the PDF files (the link you are at now).


It is my prayer that others are blessed through my blog and any files I share!!!

~If you ever notice a typo, please let me know, a few slip by me now and then and I certainly want to fix them!

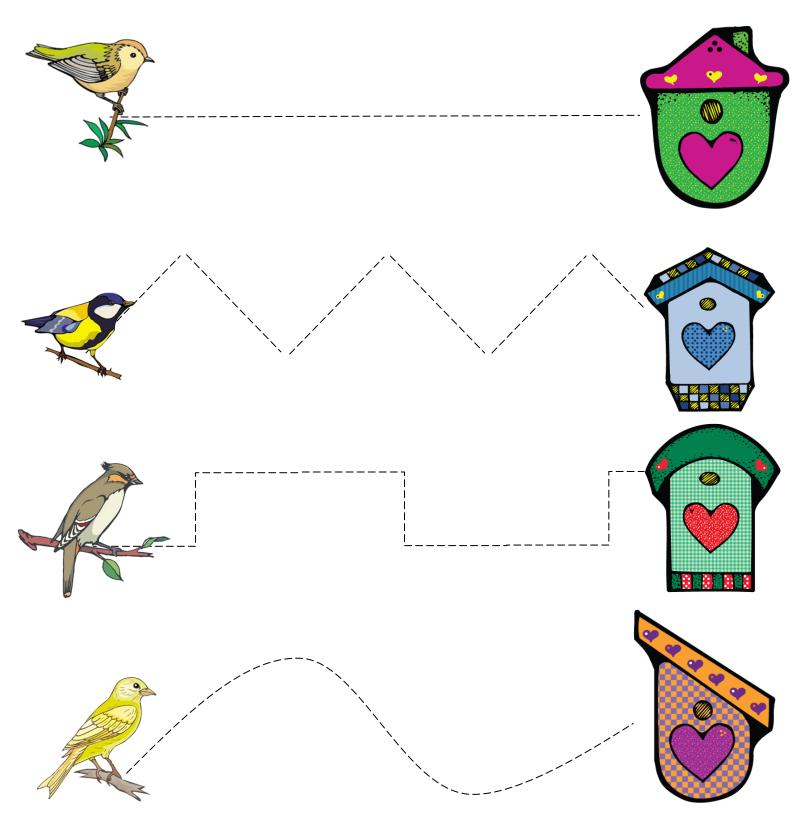
God Bless.

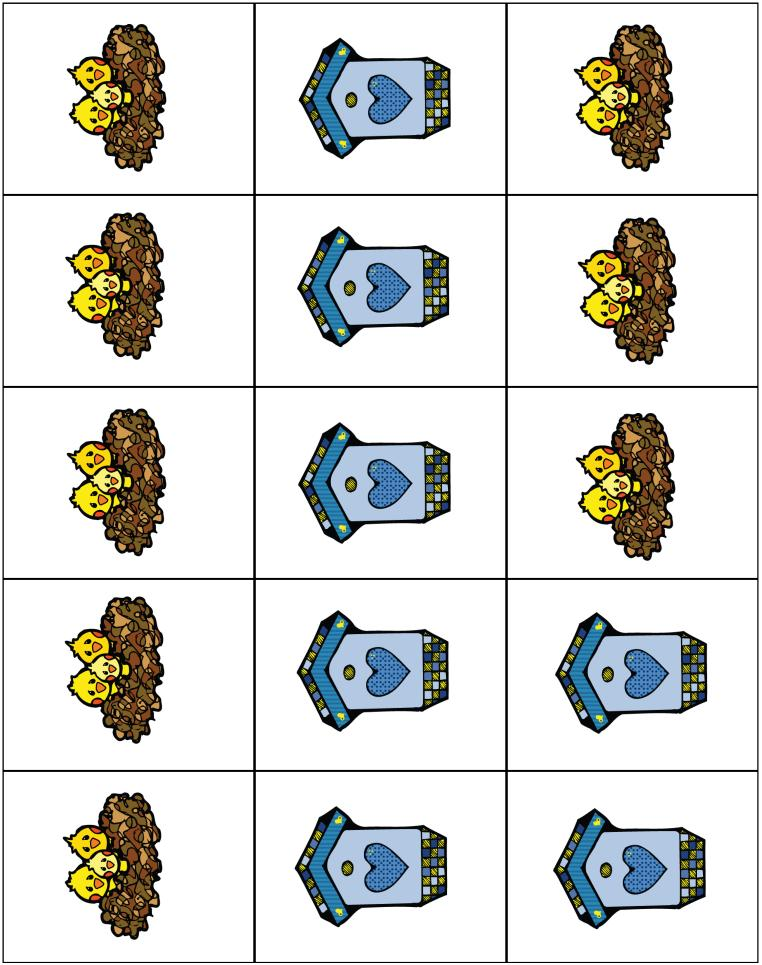
www.1plus1plus1equals1.com

- This file was created 4/2011
- Find the other set of printables for this unit here on Homeschool Creations!




Help the birds get to their bird house





I. Use the	
Cut out and tape together the two strips to make 1 long patterning board. Use the graphics on the previous page to work on different patterns with your child!	
Cut out and tapographics on the	










The bird is black.

The bird is pink.







The bird is blue.

The bird is red.



The bird is orange.





The bird is green.

The bird is purple.




The bird is yellow

Birds

Bird Houses

Cut and glue the pictures into the correct boxes.



Warm and Cool Birdhouses

Use the warm or cool colors listed to color each birdhouse creatively!



Little Bird

Little bird, little bird,
Fly around,
Up to the sky,
Down to the ground.



Can you find these words in the story?

the	a	one
day	her	saw
was	in	three





One day, a bird was in her nest.





She had three eggs. Her eggs

cracked. She saw the three



baby birds. She was happy!